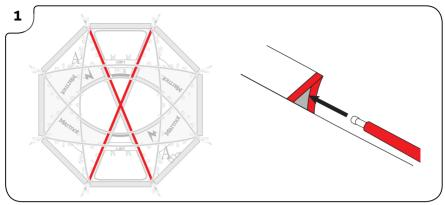
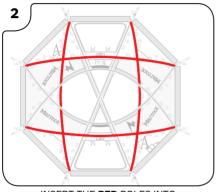
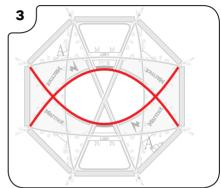
How to Set up your Marmot Lair 8P Tent



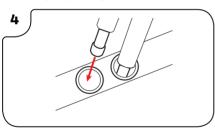
LAY TENT OUT ON FLAT SURFACE. CONNECT **BLACK** POLES AND INSERT POLES INTO POLE SLEEVES WITH THE MATCHING BLACK TRIM



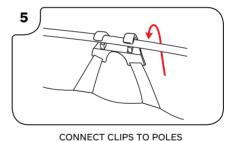
INSERT THE **RED** POLES INTO POLE SLEEVES WITH RED TRIM



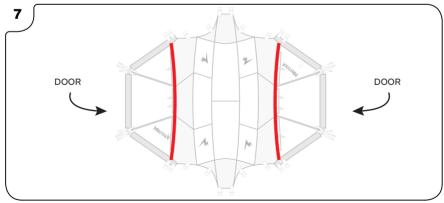
INSERT THE **GOLD** POLES INTO POLE SLEEVES WITH GOLD TRIM



INSERT POLE TIPS INTO GROMMETS







PLACE FLY ON TOP OF TENT ALIGNING DOORS OF TENT AND FLY.
CONNECT THEN INSERT THE SHORTER GOLD POLES INTO VESTIBULE POLE SLEEVES.

8 GUY OUT USING WEBBING LOOPS ON THE FLY WHEN IN WINDY CONDITIONS