## **317** HYDRAULIC EXCAVATOR

Net Power – ISO 9249 Operating Weight Maximum Digging Depth

317

98.9 kW (133 hp) 18 200 kg (40,200 lb) 6400 mm (21 ft)

-



# **317** HYDRAULIC EXCAVATOR

The 317 Hydraulic Excavator boosts productivity on your jobsite. Standard, easy-to-use Cat® technologies, performance upgrades, and low fuel and maintenance costs allow you to move material all day with speed and precision while keeping more money in your pocket.



### HIGH PERFORMANCE

A Cat C3.6 engine, powerful hydraulics, and excellent machine stability give you the power to move material with speed and precision.

#### LOW MAINTENANCE COSTS

Do more work with extended and more synchronized maintenance intervals. Reduce your cost and service time compared to our previous series.

#### MORE OPERATOR EFFICIENCY

Increase your efficiency over traditional grade-checking methods with Cat technologies.



#### **Machine Setup Simplification**

- At the touch of fingertips and navigating user-friendly icons, the latest operator oriented User Interface (UI) maximizes uptime and gets crews to work without delay. From re-ordering work tool lists to creating new work tool combinations as needed, operators can quickly set up machines and easily access information.
- The interface allows operators to maintain accuracy and makes the most of every second of their shift. Adding the ability to input couplers and attachments into the system makes setting up work tool combinations highly efficient by significantly reducing calibration time. It also eliminates the need to measure up again when changing Cat work tool attachments and makes it manageable for a single person to check and adjust for bucket wear.

#### Cat<sup>®</sup> Grade 3D Ready

• The Cat Grade 3D Ready option includes all the hardware required for the Grade with 3D system, installed and tested from the factory. This option provides an easier upgrade path for customers who want to add Grade with 3D after their initial purchase. To activate, contact your Cat dealer to purchase the required 3D software licenses. Licenses can be installed remotely or manually loaded onto the machine.

#### Cat Payload and Advanced Payload\*

 Cat Payload provides operators with on-the-go weighing to help them hit load targets and avoid overloading, underloading, or misloading materials. Advanced Payload is a system upgrade that offers expanded features and capabilities, including custom tags, daily totals, and electronic ticketing. Combine Payload with VisionLink® Productivity\*\* to analyze jobsites and individual assets for remote management of production targets and key metrics.

\* Payload technologies are not legal for trade. \*\* VisionLink subscription required.

Not all features are available in all regions. Please check with your local Cat dealer for specific offering availability in your area. Build Number: 07H

## HIGH PERFORMANCE AND PRODUCTIVITY



- Increased breakout forces and hydraulic power increase productivity over the previous model.
- The advanced hydraulic system provides the optimum balance of power and efficiency while giving you the control you need for precise digging requirements.
- Reduced fuel consumption over the previous model.
- Match your machine to the job with power modes. Let Smart mode automatically match engine and hydraulic power to working conditions. Power mode constantly provides maximum productivity, and Eco mode minimizes fuel consumption in less-demanding applications.
- Get higher production in demanding applications, easier penetration into piles, and faster cycle times with Cat Advansys<sup>™</sup> bucket tips. Quickly change tips with a simple lug wrench instead of a hammer or special tool, improving safety and uptime.
- Auxiliary hydraulic options give you the versatility to use a wide range of Cat attachments.
- The Cat C3.6 engine meets U.S. EPA Tier 4 Final emission standards.
- Don't let the temperature stop you from working. The 317 has an optional cold-start capability of -25° C (-13° F).

### **BOOST EFFICIENCY AND PRODUCTIVITY** WITH CAT® TECHNOLOGIES




- The latest operator oriented User Interface (UI) has been designed to maximize uptime by allowing operators to easily reorder work tool lists and quickly create new work tool combinations. It also eliminates the need to measure up again when changing Cat work tool attachments and makes it manageable for a single person to check and adjust for bucket wear.
- Leverage standard Cat Grade with 2D system with indicate-only and laser capability to help boost productivity.
- The Cat Grade 3D Ready option includes all the hardware required for the Grade with 3D system, installed and tested from the factory. Activation requires the purchase of additional 3D software licenses.
- Want a 3D system to improve your digging results? Caterpillar's single antenna global navigation satellite system (GNSS) makes it easy by giving you visual and auditory guidance to grade. Plus, you can create and edit designs on the touchscreen monitor while you're on the job. If your application calls for a dual antenna system, it's easy to upgrade.
- Upgrade to our dual antenna GNSS for maximum grading efficiency. The system lets you create and edit designs on the touchscreen monitor while you're on the job, or you can have the plan design sent to the excavator to make your work easier. Plus, you get added benefits of avoidance zones, cut and fill mapping, lane guidance, and augmented reality along with advanced positioning capability.
- All Cat Grade systems are compatible with radios and base stations from Trimble, Topcon, and Leica.
- Standard Grade Assist helps you stay on grade simply and effortlessly with single-lever digging.
- Keep the tracks on ground in lifting and hard digging with Boom Assist.
- Set your desired bucket angle and let Bucket Assist automatically maintain the angle in sloping, leveling, fine grading, and trenching applications.
- Automatically stop excavator swing at operator-defined set points in truck loading and trenching applications with Swing Assist, which will help you use less effort and consume less fuel.
- Cat Payload helps you achieve precise load targets to improve your operating efficiency. Pick up a load of material with a bucket and thumb combination or grapple and clamshell attachments and get a real-time weight estimate without swinging.\*
- Advanced Payload is a system upgrade that offers expanded features and capabilities, including custom tags, daily totals, and electronic ticketing (E-Tickets).\*
- Combine Payload with VisionLink and remotely manage your production targets.
- Optional Operator Coaching is an in-cab system that recognizes specific opportunities for operators to be more productive and prevent unnecessary machine wear and tear.

\* Advanced Payload requires an additional software license (SEA). E-Ticket functionality requires a subscription to VisionLink® Productivity.


## TAKE THE GUESSWORK OUT OF MANAGING YOUR EQUIPMENT


- VisionLink provides actionable data insights for all assets regardless of fleet size or equipment manufacturer.\* Review equipment data from your desktop or mobile device to maximize uptime and optimize assets. Dashboards provide information such as hours, miles, location, idle time, and fuel utilization. Make informed decisions that lower costs, simplify maintenance, and improve safety and security on your jobsite.
- VisionLink Productivity gathers and summarizes machine telematics and jobsite data from all your equipment – regardless of the manufacturer.\* View actionable information such as idle time, fuel burn, location, payload, load counts, total cycles, and more to improve machine efficiency, productivity, and utilization. Access data anywhere via a mobile, tablet, or desktop device – on or off the jobsite.
- Cat Inspect is a mobile application that allows you to easily perform digital preventative maintenance (PM) checks, inspections, and daily walkarounds. Inspections can easily be integrated with other Cat data systems like VisionLink so you can keep a close eye on your fleet.
- Cat Remote Troubleshoot is a mobile application that allows your Cat dealer to perform diagnostic testing on your connected machine remotely to help ensure that issues are resolved quickly and with less downtime.

- Cat Remote Flash is a mobile application that allows you to update onboard software without a technician being present, allowing you to initiate software updates when convenient, increasing your overall operating efficiency.
- The Cat PL161 attachment locator allows you to track attachments across all worksites, reduce the number of lost attachments, and plan for attachment maintenance and replacement. The work tool recognition\*\* feature automatically adjusts machine settings based on the selected tool.
- \* Data field availability can vary by equipment manufacturer.
- \*\* Recognition feature available on select excavator models. Consult your Cat dealer for details.



- Increase operator productivity with a large Deluxe cab.
- The Deluxe seat is heated and air adjustable.
- Get in and out of the cab easier using the tip-up left console.
- Advanced viscous mounts reduce cab vibration.
- Control the excavator comfortably with easy-to-reach controls all located in front of you.
- Stow your gear with plenty of in-cab storage beneath and behind the seat, overhead, and in the consoles. A cup holder, document holder, and coat hook are also provided.
- Use the standard radio's USB ports and Bluetooth® technology to connect personal devices and make hands-free calls.






- Cat continues to improve user interface functionality for operators of all skill levels. The touchscreen monitor is an easy-to-use operating tool that presents the jobsite dashboard with an intuitive format. Productivity applications are displayed in grid-view to read on the go, and touchscreen navigation is programmed to make sure job performance continues without any holdups.
- Start the engine with the push of a button, a Bluetooth key fob, or the unique Operator ID function.
- Program your preferred power mode and joystick settings using your operator ID. The excavator will automatically remember your selections.
- Navigate quickly on the standard high-resolution touchscreen monitor or with the aid of the jog dial control.
- The Cat PL161 attachment locator allows you to track attachments across all worksites, reduce the number of lost attachments, and plan for attachment maintenance and replacement.
- Save time and energy with work tool recognition. A simple shake
  of the attached tool confirms its identity ensuring all attachment
  settings are correct, so you can get to work quickly and efficiently.
- Not sure how a function works or how to maintain your machine? Simply access the operator's manual through the touchscreen monitor.
- Make moving the excavator much easier with Cat Stick Steer. Simply push a button and use one hand to travel and turn instead of both hands or feet on levers or pedals.

- Make operating easier with the touch of a joystick button. Additional auxiliary relays allow you to power on or turn off a CB radio, beacon light, and even a dust suppression watering system without taking your hands off the joysticks.
- Tiltrotator attachments ours or other brands work seamlessly with Cat 2D Grade, Assist, Payload, and E-Fence. With no additional hardware required, all you have to do is simply select "Third Party Tiltrotator System Installation" in the monitor, do the calibration, and get to work.

- Do more work with extended and more synchronized maintenance intervals. The Cat 317 can reduce your cost and service time compared to our previous series.
- Quickly check and service your machine with all daily maintenance points accessible from ground level.
- Check the engine oil level quickly and safely from the ground. Fill and check engine oil on top of the machine with a conveniently located second dipstick.
- Track your machine's filter life and maintenance intervals on the in-cab monitor.
- The latest hydraulic oil filter provides improved filtration performance, anti-drain valves to keep oil clean when the filter is replaced, and longer life with a 3,000-hour replacement interval.
- Boost productivity with proactive service reminders. The integrated vehicle health management system alerts the operator with stepby-step service guidance along with parts needed so you don't experience any unnecessary downtime.
- Scheduled Oil Sampling (S·O·S<sup>SM</sup>) ports are located at ground level, simplifying maintenance and allowing for quick, easy extraction of fluid samples for analysis.





- Access all daily maintenance points from ground level no need for you to climb on top of the machine.
- The standard rollover protective structure (ROPS) cab meets ISO 12117-2:2008 requirements.
- A ground-level shutoff switch stops all fuel to the engine and shuts down the machine when activated.
- A rearview and right-side-view camera are standard. Upgrade to 360° visibility to easily see objects and personnel around the excavator in a single view.
- Cat Detect People Detection for excavators is an intelligent vision camera system that can alert an operator when someone enters a machine's hazard zone.\*
- Service platform design provides easy, safe, and quick access to the upper service platform. Prevent slipping with the anti-skid punch plate on the platform steps.
- Optional boom and stick lowering check valves prevent reverse flow, keeping your front linkage securely in place should the hydraulic system unexpectedly lose power.
- Brightly colored seatbelts allow easy recognition of properly utilized safety restraints.

- Antennas have theft-prevention bolts; a special tool makes them easy to remove at the end of a shift.
- Cat 2D E-Fence restricts the front linkage from moving beyond operator-defined preset boundaries for the ceiling, floor, wall, swing, and cab. It helps operators avoid jobsite hazards such as traffic, keeps personnel safe, and helps you save on costly repairs, equipment downtime, and potential jobsite fines.
- Add optional inspection lighting to illuminate the engine, pump, battery, and cooling compartments, making service work more accessible.
- Enhance jobsite safety. Add a swing alarm to alert people when you're rotating from trench to stockpile and back again.

\* The system may not detect personnel in certain circumstances, such as fast swing speeds, people lying down or crouching, or when cameras are impaired by low light conditions (dusk, dawn, overcast), inclement weather (snow, rain, fog), or other similar conditions. For limitations of use, refer to the operation and maintenance manual.

- The Cat C3.6 engine meets U.S. EPA Tier 4 Final, EU Stage V, and Japan 2014 emission standards.
- The 317 emits lower CO<sub>2</sub> emissions compared to the 316F.
- Cat diesel engines are required to use ULSD (ultra-low sulfur diesel fuel with 15 ppm of sulfur or less) or ULSD blended with the following lower-carbon intensity fuels\*\* up to: 20% biodiesel FAME (fatty acid methyl ester)\* or 100% renewable diesel, HVO (hydrotreated vegetable oil) and GTL (gas-to-liquid) fuels. Refer to guidelines for successful application. Please consult your Cat dealer or "Caterpillar Machine Fluids Recommendations" (SEBU6250) for details.
- Cat Grade technologies combine advanced guidance with optional automated machine control helping you reach grading targets while reducing fuel burn and greenhouse gas emissions by improving efficiency, jobsite productivity, and accuracy.
- Auto Engine Speed Control reduces unnecessary fuel burn and greenhouse gas emissions by allowing the engine to automatically go into idle mode when the machine is not working.
- Cat Payload for excavators provides on-the-go material weighing, which helps reduce fuel burn by improving loading efficiency, increasing jobsite productivity, and eliminating trips to the scale.
- Cat 2D E-fence keeps the front linkage within a pre-defined work area to avoid hazards such as traffic – not only helping keep personnel safe, but also helping you avoid repairs, downtime, and costly jobsite fines.
- Extended maintenance intervals not only reduce downtime, but also decrease the amount of fluid and filters that are replaced over the life of the machine.

- Cat VisionLink displays the CO<sub>2</sub> emissions for monitored assets, calculated by fuel type for the Runtime Fuel Burned each day in a selected date range.
- Cat Remote Flash minimizes downtime and maintenance time while keeping your asset running with maximum efficiency. Alerts for machine updates are sent virtually from your Cat dealer and updates can be deployed without a dealer technician needing to be on site.
- Cat Remote Troubleshoot decreases maintenance time and keeps your machine running with maximum efficiency by allowing your Cat dealer to virtually test the machine while working. Once a problem is identified, a technician can fix it the first time, saving time and money.
- \* Engines with no aftertreatment devices can use higher blends, up to 100% biodiesel (for use of blends higher than 20% biodiesel, consult your Cat dealer).
- \*\* Tailpipe greenhouse gas emissions from lower-carbon intensity fuels are essentially the same as traditional fuels.



## **MORE THAN MACHINES** BUILT AROUND YOUR SUCCESS

When you buy Cat equipment, you get so much more than the machine. You also get the support of a world-class dealer network, backed by a range of flexible solutions, technology, tools, and more.

#### **CUSTOMER VALUE AGREEMENTS**

A Customer Value Agreement (CVA) from your Cat dealer helps you do more and worry less. A CVA simplifies machine ownership and maintenance, adds the security of expert dealer support, and gives you the peace of mind from effective equipment health management.

#### **GENUINE CAT® PARTS**

Genuine Cat parts deliver the highest level of reliability and productivity. Order direct from your Cat dealer or shop online at parts.cat.com.

#### **REPAIR OPTIONS**

A broad range of repair options gives you choices that work with your needs, budget, and timeline. Every repair is performed by expert Cat technicians. You'll receive smart repair advice, a timely, accurate quote, and service that gets your machine back into action guickly.

#### **FINANCIAL SERVICES**

Count on Cat Financial to provide the best finance and extended protection solutions for your business. For more than 30 years, we have helped our customers succeed through financial service excellence.















12

**MATERIAL HANDLERS** 

**EXCAVATORS** 

WHEEL LOADERS


**TRACK LOADERS** 





## INCREASE YOUR PRODUCTIVITY AND PROFIT WITH CAT ATTACHMENTS

You can easily expand the performance of your machine by utilizing any of the variety of Cat attachments. Each Cat attachment is designed to fit the weight and horsepower of Cat excavators for improved performance, safety, and stability.



#### ATTACHMENT TRACKING MADE EASY

The Cat PL161 attachment locator is a Bluetooth device designed to let users know where their attachments are across all worksites, reduce the number of lost attachments, and plan for attachment maintenance and replacement.

Save more time and energy with the available work tool recognition feature. A simple shake of the attached tool confirms its identity; it also ensures all the attachment settings are correct, so you can get to work quickly and efficiently.

#### **DO HARD-TO-REACH WORK**

With 360° rotation and 40° side-to-side tilting action, a Cat tiltrotator will help you get complex work done faster. A new system upgrade from the factory allows the tool to work with Cat 2D Grade, Assist, Payload, and E-Fence. It includes factory-fit joysticks, but uses the standard cab monitor to display the tool and engage its SecureLock<sup>™</sup> so you don't need to spend money on an extra monitor. It also works seamlessly with other brands with no additional hardware required. All you have to do is simply select "Third Party Tiltrotator System Installation" in the monitor, do the calibration, and get to work.

#### PREVENT HAMMER WEAR AND TEAR

Protect your hammer tool from overheating and rapid wear. Auto hammer stop warns you after 15 seconds of continuous firing and then automatically shuts it off after 30 seconds – all to extend the tool's service life.

## **TECHNICAL SPECIFICATIONS**

Engine				
Net Power – ISO 9249	98.9 kW	133 hp		
Net Power – ISO 9249 (DIN)	134 hp (r	metric)		
Engine Model	Cat <sup>®</sup> (	Cat <sup>®</sup> C3.6		
Engine Power – ISO 14396	100 kW	134 hp		
Engine Power – ISO 14396 (DIN)	136 hp (r	136 hp (metric)		
Bore	98 mm	4 in		
Stroke	120 mm	5 in		
Displacement	3.6 L	220 in <sup>3</sup>		
Biodiesel Capability	Up to	Up to B201		
Emissions	EU Stage V, Japa	Meets U.S. EPA Tier 4 Final, EU Stage V, Japan 2014 emission standards.		

Net power advertised is the power available at the flywheel when the engine is equipped with fan, air intake system, exhaust system and alternator with engine speed at 2,200 rpm. Advertised power is tested per the specified standard in effect at the time of manufacture.

<sup>1</sup>Cat diesel engines are required to use ULSD (ultra-low sulfur diesel fuel with 15 ppm of sulfur or less) or ULSD blended with the following lower-carbon intensity fuels\*\* up to: 20% biodiesel FAME (fatty acid methyl ester)\* or 100% renewable diesel, HVO (hydrotreated vegetable oil) and GTL (gas-to-liquid) fuels. Refer to guidelines for successful application. Please consult your Cat dealer or "Caterpillar Machine Fluids Recommendations" (SEBU6250) for details.

\*Engines with no aftertreatment devices can use higher blends, up to 100% biodiesel (for use of blends higher than 20% biodiesel, consult your Cat dealer).

\*\*Tailpipe greenhouse gas emissions from lower-carbon intensity fuels are

essentially the same	as traditional fuels.
----------------------	-----------------------

Hydraulic System			
Main System – Maximum Flow	296 L/min (	78 gal/min)	
Maximum Pressure – Equipment	35 000 kPa	5,076 psi	
Maximum Pressure – Travel	35 000 kPa	5,076 psi	
Maximum Pressure – Swing	25 800 kPa	3,741 psi	
Swing Mechanism			
Swing Speed	8.7 r	/min	
Maximum Swing Torque	64.6 kN∙m	47,647 lbf·ft	
Weights			
Operating Weight	18 200 kg	40,200 lb	
Service Refill Capacities			
Fuel Tank Capacity	271 L	71.6 gal	
Cooling System	22 L	5.8 gal	
Engine Oil	11 L	2.9 gal	
Final Drive – Each	6 L	1.6 gal	
Hydraulic System – Including Tank	94 L	24.8 gal	
Hydraulic Tank	87 L	23 gal	
DEF Tank	22 L	5.9 gal	

Dimens	ions		
Boom	Reach 5.1 m (16'9")		
Stick	Reach R2.9 m (9'6")		
Bucket	GD 0.76 m³ (0.99 yd³)		
Shipping Height – Top of Cab	2930 mm	9.6 ft	
Handrail Height	2940 mm	9.7 ft	
Shipping Length – without Blade	8570 mm	28.1 ft	
Shipping Length – with Blade	8620 mm	28.3 ft	
Tail Swing Radius	2500 mm	8.2 ft	
Counterweight Clearance	1010 mm	3.3 ft	
Ground Clearance	430 mm	1.4 ft	
Track Length	3970 mm	13 ft	
Length to Center of Rollers	3170 mm	10.4 ft	
Track Gauge	1990 mm	6.5 ft	
Transport Width – with 700 mm (28") Shoes	2690 mm	8.8 ft	

#### Working Ranges & Forces

Boom	Reach 5.1 m (16'9")		
Stick	Reach R2.9 m (9'6")		
Bucket	GD 0.76 m³ (0.99 yd³)		
Maximum Digging Depth	6400 mm	21 ft	
Maximum Reach at Ground Level	9010 mm	29.6 ft	
Maximum Cutting Height	8900 mm	29.2 ft	
Maximum Loading Height	6280 mm	20.6 ft	
Minimum Loading Height	1990 mm	6.5 ft	
Maximum Depth Cut for 2440 mm (8 ft) Level Bottom	6170 mm	20.3 ft	
Maximum Vertical Wall Digging Depth	4960 mm	16.3 ft	
Minimum Working Equipment Radius	2940 mm	9.7 ft	
Bucket Digging Force – ISO	123 kN	27,650 lbf	
Stick Digging Force – ISO	75 kN	16,860 lbf	
Air Conditioning System			

Air Conditioning System

The air conditioning system on this machine contains the fluorinated greenhouse gas refrigerant R134a (Global Warming Potential = 1430). The system contains 0.9 hg of refrigerant which has a  $CO_2$  equivalent of 1.287 metric tonnes.

#### NOTE: Standard and optional equipment may vary. Consult your Cat dealer for details.

	Standard	Optional		Standard	Optional
BOOM AND STICKS			ENGINE		
5.1 m (16'9") Reach Boom	✓		Cat C3.6 single turbo diesel engine	$\checkmark$	
2.6 m (8'6") Reach stick		$\checkmark$	One-touch low idle with automatic	$\checkmark$	
2.9 m (9'6") Reach stick		$\checkmark$	engine speed control		
2.9 m (9'6") Thumb Ready stick		$\checkmark$	Automatic engine shutdown	$\checkmark$	
3.1 m (10'2") Reach stick		$\checkmark$	Electric fuel priming pump	$\checkmark$	
UNDERCARRIAGE AND STRUCTURES			Two-stage fuel filtration system with water separator and indicator	$\checkmark$	
Grease-lubricated track link	~		Sealed double element air filter with	√	
Tie-down points on base frame	$\checkmark$		integrated pre-cleaner	v	
600 mm (24 in) triple grouser shoes		$\checkmark$	Electric cooling fans	√	
600 mm (24 in) rubber track shoes		$\checkmark$	-18° C (-0° F) cold start capability		√
700 mm (28 in) triple grouser shoes		$\checkmark$	-25° C (-13° F) cold start capability		✓
3.25 mt (7,165 lb) counterweight		$\checkmark$	SERVICE AND MAINTENANCE		
3.77 mt (8,311 lb) counterweight		$\checkmark$		√	
2600 mm (8'6") blade		√	Side entry to service platform Grouped engine oil and fuel filters	<b>√</b>	
2700 mm (8'10") blade		✓		v	
САВ			Ground-level engine oil dipstick	v 	
Rollover protective structure (ROPS)	√		S·O·S ports	√	
Deluxe Cab: air suspension heated seat,	√		Integrated vehicle health management	✓	_
254 mm (10") touchscreen monitor			HYDRAULIC SYSTEM		
Operator Protective Guards (OPG)		$\checkmark$	Boom and stick regeneration circuit	✓	
Cat Stick Steer		$\checkmark$	Auto hydraulic warm up	$\checkmark$	
Auxiliary relay		$\checkmark$	Auto two-speed travel	$\checkmark$	
CAT TECHNOLOGIES			Electric main control valve	$\checkmark$	
VisionLink	$\checkmark$		Boom and stick drift reduction valve	$\checkmark$	
Cat Remote Flash	~		Element-type main hydraulic filter	~	
Cat Remote Troubleshoot	√		Single-type electronic main pump	$\checkmark$	
Work tool recognition and tracking (PL161)	√		Boom and stick lowering check valves		$\checkmark$
Cat Grade with 2D	√		SAFETY AND SECURITY		
Cat Assist	✓		2D E-Fence	$\checkmark$	
Cat Payload	√		Rear and right-side-view cameras	$\checkmark$	
VisionLink Productivity		✓	Ground-level engine shutoff switch	$\checkmark$	
Operator Coaching		✓	Service platform with anti-skid plate	$\checkmark$	
Cat Grade with 2D with Attachment Ready		✓	and countersunk bolts		
Option (ARO)			Signaling/warning horn	$\checkmark$	
Cat Grade with 3D (single or dual GNSS)		$\checkmark$	Hydraulic lock out lever	$\checkmark$	
Cat Grade 3D Ready		$\checkmark$	360° visibility		$\checkmark$
Cat Grade Connectivity		$\checkmark$	Swing alarm		$\checkmark$
Cat Advanced Payload		$\checkmark$	Inspection lighting		$\checkmark$
Cat Tiltrotator (TRS) Integration		$\checkmark$			
ELECTRICAL SYSTEM					
Maintenance-free battery	√				
LED chassis light, left-side/right-side boom lights, cab lights	~				
Programmable time-delay LED working lights	~				
360° lighting		✓			

For more complete information on Cat products, dealer services and industry solutions, visit us on the web at www.cat.com.

© 2024 Caterpillar. All Rights Reserved.

VisionLink is a trademark of Caterpillar Inc., registered in the United States and in other countries.

Materials and specifications are subject to change without notice. Featured machines in photos may include additional equipment. See your Cat dealer for available options.

CAT, CATERPILLAR, LET'S D0 THE WORK, their respective logos, SmartBoom, S·O·S, Product Link, "Caterpillar Corporate Yellow," the "Power Edge" and Cat "Modern Hex" trade dress as well as corporate and product identity used herein, are trademarks of Caterpillar and may not be used without permission. www.cat.com www.caterpillar.com AEXQ4372-00 (12-2024) Build Number: 07H (N Am)

