# **317** HYDRAULIC EXCAVATOR

Engine Power ISO 14396:2002 ISO 14396:2002 (DIN) Operating Weight

97.9 kW (131 hp) 133 hp (metric) 18 200 kg (40,200 lb)

-



Meets U.S. EPA Tier 4 Final, EU Stage V, and Japan 2014 emission standards.

317

# THE NEW CAT<sup>®</sup> 317 More power, stability, efficiency

The Cat<sup>®</sup> 317 Hydraulic Excavator boosts productivity on your jobsite. Standard, easy-to-use Cat technologies, performance upgrades, and low fuel and maintenance costs allow you to move material all day with speed and precision while keeping more money in your pocket.



#### **NEXT GENERATION EXCAVATORS**

The new line of Cat excavators offers more choices than ever for your business.

- + MORE MODEL OPTIONS
- + MORE STANDARD TECHNOLOGIES
- + MORE WAYS TO BOOST PERFORMANCE

Ready to help you make your business stronger, Cat next generation excavators give you new ways to get the most work done at a lower cost.



## UP TO 20% LESS MAINTENANCE COSTS



### **UP TO 45%** INCREASED OPERATING EFFICIENCY

The Cat 317 offers the industry's highest level of standard factory-equipped technology, including Cat Grade with 2D and Payload.

### **UP TO 20%** LOWER MAINTENANCE COSTS

With extended and more synchronized maintenance intervals, you get more done at a lower cost.

### INCREASED PERFORMANCE

A Cat C4.4 engine, powerful hydraulics, and increased machine stability give you the power to move material with speed and precision.




## STANDARD CAT TECHNOLOGY

## GETS JOBS DONE FASTER WITH LESS REWORK

Onboard Cat technology gives you the edge. Operators of all experience levels will dig, load, and grade with more confidence, speed, and accuracy. The result? Better productivity and lower costs. STANDARD CAT® GRADE

MORE WORK, LESS TIME, MORE MONEY





## STANDARD, SIMPLE-TO-USE TECHNOLOGIES INCLUDE:



#### **CAT GRADE WITH 2D**

Cat Grade with 2D helps operators reach grade faster. Operators cut and fill to exact specifications without overcutting. You can program up to four of your most commonly used target depth and slope offsets so you can get to grade with ease – a real time saver on the jobsite. Best of all, no grade checkers are needed so the work area is safer.



Cat Payload helps you achieve precise load targets to improve your operating efficiency. Pick up a load of material – with a bucket and thumb combination or grapple and clamshell attachments – and get real-time weight estimates without swinging. Automated tracking helps manage production and lower costs. You can even take payload data with you. The monitor's USB port lets you download your results from one shift all the way up to 30 days of work, so you can manage your progress without needing an internet connection or VisionLink<sup>®</sup> subscription.



Automated boom, stick, and bucket movements deliver more accurate cuts with less effort. The operator simply sets the depth and slope into the monitor and activates single-lever digging.

#### **AVAILABLE OPTIONAL UPGRADES**

Cat Grade with Advanced 2D and Cat Grade with 3D increase productivity and your profit potential. Cat Grade with Advanced 2D offers in-field design capability through an additional highresolution touchscreen monitor. Cat Grade with 3D offers a choice of a single antenna global navigation satellite system (GNSS) for enhanced guidance or dual antenna GNSS for maximum grading efficiency. All Cat Grade systems are compatible with radios and base stations from Trimble, Topcon, and Leica. Already invested in grade infrastructure? You can install grade systems from Trimble, Topcon, and Leica onto the machine.

## **CAT EQUIPMENT MANAGEMENT TECHNOLOGY** TAKES THE GUESSWORK OUT OF MANAGING YOUR EQUIPMENT

Cat equipment management telematics technology helps take the complexity out of managing your jobsites by gathering data generated by your equipment, materials, and people and serving it up to you in customizable formats.




#### △ PRODUCT LINK<sup>™</sup>

Product Link<sup>™</sup> collects data automatically and accurately from your assets – any type and any brand. Information such as location, hours, fuel usage, productivity, idle time, maintenance alerts, diagnostic codes, and machine health can be viewed online through web and mobile applications



#### VISIONLINK®

Access information anytime, anywhere with VisionLink<sup>®</sup>. Use it to make informed decisions that boost productivity, lower costs, simplify maintenance, and improve safety and security on your jobsite. With different subscription level options, your Cat dealer can help you configure exactly what you need to connect your fleet and manage your business without paying for extras you don't want. Subscriptions are available with cellular or satellite reporting (or both).



**Remote Services** is a suite of technologies that improve your jobsite efficiency.


**Remote Troubleshoot** allows your Cat dealer to perform diagnostic testing on your connected machine remotely, pinpointing potential issues while the machine is in operation. Remote Troubleshoot helps ensure the technician arrives with the correct parts and tools the first time, eliminating additional trips to save you time and money.

**Remote Flash** updates onboard software without a technician being present, potentially reducing update time by as much as 50%. You can initiate the update when convenient, increasing your overall operating efficiency.

The **Cat app** helps you manage your assets – at any time – right from your smartphone. You can see your fleet location, hours, and other information. You will get critical alerts for required maintenance, and you can even request service from your local Cat dealer.

#### SEAT AND JOYSTICK CONSOLE HELP REDUCE FATIGUE

Comfort and movement efficiency help keep operators productive and alert all shift long. The standard seat is wide and adjustable for operators for personalized comfort. The comfort cab is equipped with a mechanical suspension seat. The deluxe seat is heated and air adjustable, while the premium seat is heated and cooled and adjusts automatically.



## NEW CAB DESIGN MAKES HARD WORK EASY

The new 317 cab helps protect the operator from the fatigue, stresses, sounds, and temperatures of the job.

#### NEW SMART MODE

The new Smart mode, one of three power mode settings, automatically adjusts engine and hydraulic power for the highest fuel efficiency – less power for tasks such as swinging and more power for digging. Operators can set and store their power mode preference using operator ID. Owners can lock in the mode they want their operators to use to help manage fuel consumption.

## KEYLESS PUSH TO START

The 317 uses a keyless push-button engine start. This adds security for the machine by using operator ID codes to limit and track machine access. Codes can be entered manually or via an optional Bluetooth® key fob.

## CUSTOMIZABLE JOYSTICKS

Joystick function can be customized through the monitor. Joystick pattern as well as response can be set to match operator preference. All preferences are saved with the operator ID and restored at login. Make moving the excavator much easier with Cat Stick Steer. Simply push a button and use one hand to travel and turn instead of both hands or feet on levers or pedals. Adding an auxiliary relay allows you to power on or turn off a CB radio, beacon light, and even a dust suppression watering system without taking your hands off the joysticks.

#### **TOUCHSCREEN MONITOR**

Machine settings can be controlled through the high-resolution touchscreen monitor. It offers 42 languages and is easy to reach from the seat. A second 254 mm (10 inch) touchscreen monitor is available.

FAT

## A QUIET, SAFE WORKSPACE BUILDS OPERATOR CONFIDENCE



## CAB HELPS KEEP YOU SAFE

The ISO-certified rollover protective structure (ROPS) cab is sound suppressed and sealed. The large windows and lower front, right, and rear profile of the machine give outstanding visibility to the work area without the strain of constantly leaning forward.

## ALL-ROUND VISIBILITY

Enlarged windows and improved machine layout increase visibility from the seat of the cab. Standard rearview and right-side-view cameras help keep operators aware of their surroundings. An optional 360° visibility feature is also available. Powerful, long-lasting LED lights consume minimal power, keeping you safe while working in the dark.

## EASY ACCESS, CONNECTIVITY, AND STORAGE

Several built-in convenience features make work more comfortable for operators:

- + BLUETOOTH INTEGRATED RADIO
- + USB PORTS FOR CHARGING AND PHONE CONNECTIVITY
- + 12V DC OUTLETS AND AUX PORT
- + STORAGE IN REAR, OVERHEAD, AND CONSOLE COMPARTMENTS
- + CUP HOLDER, DOCUMENT HOLDER, AND COAT HOOK

## **SAFETY FEATURES** LOOK OUT FOR YOUR PEOPLE AND EQUIPMENT

Help keep your people and equipment safe with new technology features, ground-level daily maintenance, and new upper platform access.



#### **UPPER PLATFORM ACCESS**

New right-side service platform design provides easy, safe, and quick access to upper service platform. Serrated steps, antiskid plating, and handrails help ensure you avoid slips and trips.

#### **INSPECTION LIGHTING**

Make service work easier and safer with optional inspection lighting. With the flip of a switch, lights will illuminate the engine, pump, battery, and radiator compartments to enhance visibility.

#### **E-FENCE TECHNOLOGY**

Whether you are using a bucket and thumb combination or a hammer, grapple, or clamshell, E-Fence automatically stops excavator motion using boundaries you set through the monitor for the entire working envelope – above, below, sides, and front. E-Fence protects equipment from damage and reduces fines related to zoning or underground utility damage. Automatic boundaries even help prevent operator fatigue by reducing overswinging and overdigging.







E-WALL FORWARD



**E-WALL CAB PROTECTION** 





E-WALL CEILING

E-WALL FLOOR



### **GROUND-LEVEL** DAILY MAINTENANCE

All daily maintenance checks can be performed from ground level, making maintenance faster, easier, and safer. Checkpoints include the engine oil dipstick, fuel water separator, fuel tank water and sediment drains, and cooling system coolant level check.

### **SECURE START**

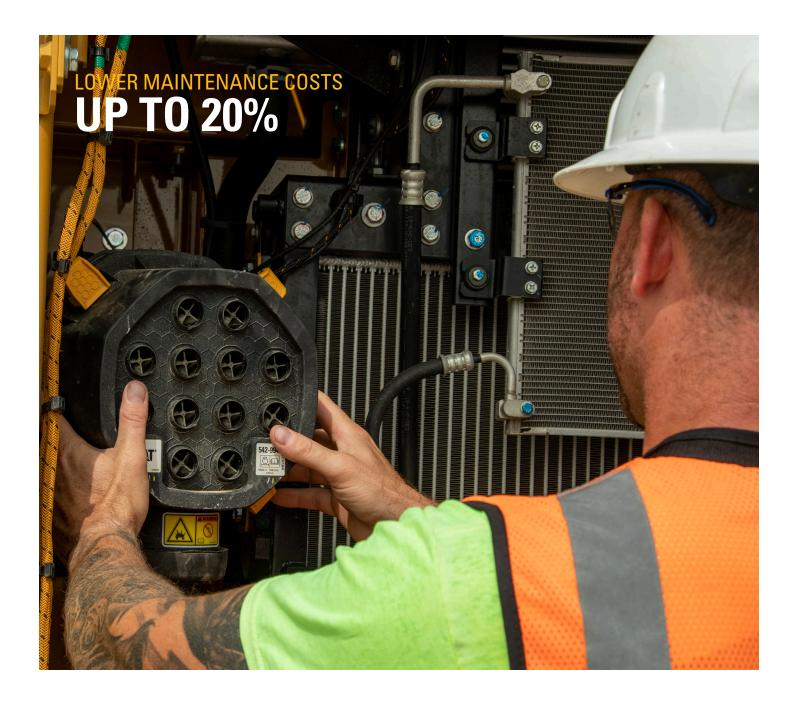
Use your PIN code on the monitor, the optional Bluetooth key fob, or your smartphone to enable the push-button starting feature.



#### FACT:

**FALLS** #1 cause of construction accidents: FALLS\* **49**<sup>%</sup> OF FALLS RESULT IN SERIOUS INJURY **30%** OF FALLS RESULT IN DEATH **NEW 317 GROUND-LEVEL** % MAINTENANCE HELPS PREVENT FALLS

\*https://www.ncbi.nlm.nih.gov/pmc/articles/PMC4962179/



### DO MORE. PAY LESS.

With extended and more synchronized maintenance intervals, you get more done at a lower cost. Consolidated filter locations make service faster and easier. Your machine's filter life and maintenance intervals are also trackable on the in-cab touchscreen monitor.

### SERVICE REMINDERS MADE EASY


Boost productivity with proactive service reminders. The new integrated vehicle health management system alerts the operator with step-by-step service guidance, along with parts needed, so you don't experience any unnecessary downtime.

### NEW LONGER LASTING FILTERS

The new hydraulic oil filter provides improved filtration performance, anti-drain valves to keep oil clean when the filter is replaced, and longer life with a 3,000-hour replacement interval – 50% longer than previous filter designs.

## INCREASE YOUR PRODUCTIVITY AND PROFIT WITH CAT ATTACHMENTS

You can easily expand the performance of your machine by utilizing any of the variety of Cat attachments. Each Cat attachment is designed to fit the weight and horsepower of Cat excavators for improved performance, safety, and stability.



#### ATTACHMENT TRACKING MADE EASY

The Cat PL161 Attachment Locator is a Bluetooth device that makes finding your attachments and other gear quick and easy. The excavator's onboard Bluetooth reader or the Cat app on your phone will locate the device automatically.

Save more time and energy with the available work tool recognition feature. A simple shake of the attached tool confirms its identity; it also ensures all the attachment settings are correct, so you can get to work quickly and efficiently.

#### **DO HARD-TO-REACH WORK**

With 360° rotation and 40° side-to-side tilting action, a Cat tiltrotator will help you get complex work done faster. A new system upgrade from the factory allows the tool to work with Cat 2D Grade, Assist, Payload, and E-Fence. It includes factory-fit joysticks, but uses the standard cab monitor to display the tool and engage its SecureLock<sup>™</sup> so you don't need to spend money on an extra monitor. It also works seamlessly with other brands with no additional hardware required. All you have to do is simply select "Third Party Tiltrotator System Installation" in the monitor, do the calibration, and get to work.

#### PREVENT HAMMER WEAR AND TEAR

Protect your hammer tool from overheating and rapid wear. Auto hammer stop warns you after 15 seconds of continuous firing and then automatically shuts it off after 30 seconds – all to extend the tool's service life.

#### **TECHNICAL SPECIFICATIONS**

See cat.com for complete specifications.

ENG	INE		
Engine Model	Cat® (	Cat <sup>®</sup> C4.4	
Engine Power			
ISO 14396	97.9 kW	131 hp	
ISO 14396 (DIN)	133 hp (r	133 hp (metric)	
Net Power			
ISO 9249	96.9 kW	130 hp	
ISO 9249 (DIN)	132 hp (r	netric)	
Bore	105 mm	4 in	
Stroke	127 mm	5 in	
Displacement	4.4 L	269 in <sup>3</sup>	

• Advertised power is tested per the specified standard in effect at the time of manufacture.

- Net power advertised is the power available at the flywheel when the engine is equipped with fan, air intake system, exhaust system and alternator.
- Engine speed at 2,200 rpm.

HYDRAULIC SYSTEM			
Main System – Maximum Flow	296 L/min	78 gal/min	
Maximum Pressure – Equipment	35 000 kPa	5,076 psi	
Maximum Pressure – Travel	35 000 kPa	5,076 psi	
Maximum Pressure – Swing	25 800 kPa	3,741 psi	

	SWING MECHANISM	
Swing Speed	8.7 rpm	
Maximum Swing Torque	64.6 kN∙m	47,647 lbf-ft

WEIGHTS			
Operating Weight	18 200 kg	40,200 lb	
<ul> <li>Long undercarriage, Reach boom, R3 bucket, 700 mm (28") triple grouser sh counterweight.</li> </ul>			
Operating Weight	18 000 kg	39,700 lb	
• Long undercarriage, Reach boom, R2	.9 (9'6") stick, GD 0.76	m <sup>3</sup>	

(0.99 yd<sup>3</sup>) bucket, 600 mm (24") triple grouser shoes, and 3.57 mt (7,870 lb) counterweight.

SERVICE REFILL C	APACITIES	
Fuel Tank	271 L	71.6 gal
Cooling System	28 L	7.4 gal
Engine Oil	15 L	4.0 gal
Final Drive	6 L	1.6 gal
Hydraulic System (including tank)	94 L	24.8 gal
Hydraulic Tank	87 L	23.0 gal
Diesel Exhaust Fluid (DEF) Tank	22 L	5.9 gal

DIMENSIO	VS		
Boom	Reach 5.1 m (16'9")		
Stick	Reach 2.9 m (9'6")		
Bucket	GD 0.76 m³ (0.99 yd³)		
Shipping Height (top of cab)	2930 mm	9'7"	
Handrail Height	2940 mm	9'8"	
Shipping Length	8570 mm	28'1"	
Tail Swing Radius	2500 mm	8'2"	
Counterweight Clearance	1010 mm	3'4"	
Ground Clearance	430 mm	1'5"	
Track Length	3970 mm	13'0"	
Length to Center of Rollers	3170 mm	10'5"	
Track Gauge	1990 mm	6'6"	
Transport Width – 700 mm (28") shoes	2690 mm	8'10"	
Transport Width – 600 mm (24") shoes	2590 mm	8'6"	

WORKING RANGES	AND FORCES		
Boom	Reach 5.1 m (16'9")		
Stick	Reach 2.9 m (9'6")		
Bucket	GD 0.76 m <sup>3</sup> (0.99 yd <sup>3</sup> )		
Maximum Digging Depth	6400 mm	21'0"	
Maximum Reach at Ground Line	9010 mm	29'7"	
Maximum Cutting Height	8900 mm	29'2"	
Maximum Loading Height	6280 mm	20'7"	
Minimum Loading Height	1990 mm	6'6"	
Maximum Depth Cut for 2400 mm (8'0") Level Bottom	6170 mm	20'3"	
Maximum Vertical Wall Digging Depth	4960 mm	16'3"	
Minimum Working Equipment Radius	2940 mm	9'8"	
Bucket Digging Force (ISO)	123 kN	27,650 lbf	
Stick Digging Force (ISO)	75 kN	16,860 lbf	

#### AIR CONDITIONING SYSTEM

• The air conditioning system on this machine contains the fluorinated greenhouse gas refrigerant R134a (Global Warming Potential = 1430). The system contains 0.9 kg of refrigerant which has a CO<sub>2</sub> equivalent of 1.287 metric tonnes.

## **STANDARD & OPTIONAL EQUIPMENT**

Standard and optional equipment may vary. Consult your Cat dealer for details.

BOOMS AND STICKS	STANDARD	OPTIONAL	ENGINE (CONTINUED)	STANDARD	OPTION
5.1 m (16'9") Reach boom	٠		Two-stage fuel filtration system with water	•	
2.6 m (8'6") Reach stick		•	separator and indicator	•	
2.9 m (9'6") Reach stick		•	Sealed double element air filter with	•	
2.9 m (9'6") Thumb Ready stick		•	integrated precleaner		
3.1 m (10'2") Reach stick		•	Electric cooling fans Biodiesel capability up to B20	•	
CAB	STANDARD	OPTIONAL		•	
Rollover protective structure (ROPS)	•		HYDRAULIC SYSTEM	STANDARD	OPTION
Deluxe cab: air suspension heated seat,			Boom and stick regeneration circuits	•	
254 mm (10") touchscreen monitor	•		Automatic hydraulic warm up	•	
Cat® Stick Steer		•	Automatic two-speed travel	•	
Auxiliary relay		•	Electric main control valve	•	
CAT TECHNOLOGIES	STANDARD	OPTIONAL	Boom and stick drift reduction valve	٠	
Cat Product Link™	•	UT TIGHTLE	Boom and stick lowering check valves		•
Remote Flash	•		Element-type main hydraulic filter	•	
Remote Traubleshoot	•		Single-type electronic main pump	٠	
Cat Grade with 2D	•		SAFETY AND SECURITY	STANDARD	OPTION
Cat Grade with Advanced 2D	·		Rear- and right-side-view cameras	٠	
Cat Grade with 3D single GNSS		•	360° visibility		•
Cat Grade with 3D dual GNSS			Ground-level engine shutoff switch	•	
		•	Swing alarm		•
Cat Assist Cat Payload	•		Service platform with anti-skid plate and	•	
2D E-Fence	•		countersunk bolts	•	
Auto hammer stop			Signaling/warning horn	•	
•			Hydraulic lockout lever	٠	
Work tool recognition	•		Inspection lighting		•
Work tool tracking	•		SERVICE AND MAINTENANCE	STANDARD	OPTION
ELECTRICAL SYSTEM	STANDARD	OPTIONAL	Side entry to service platform	٠	
Maintenance-free battery	•		Grouped engine oil and fuel filters	•	
LED chassis light, left-side/right-side boom lights, cab lights	•		Ground-level engine oil dipstick	٠	
Programmable time-delay LED working lights	•		Scheduled Oil Sampling (S•O•S <sup>SM</sup> ) sampling ports	٠	
360° lighting		٠	Integrated vehicle health management system		٠
ENGINE	STANDARD	OPTIONAL	UNDERCARRIAGE AND STRUCTURES	STANDARD	OPTION
Cat C4.4 single turbo diesel engine	•		Grease lubricated track link		0.1101
One-touch low idle with automatic engine speed control	•		Tie-down points (ISO 15818:2017 compliant)	•	
Automatic engine shutdown			600 mm (24") triple grouser track shoes		٠
-18°C (-0°F) cold start capability	•	•	600 mm (24") rubber track shoes		٠
-13°C (-0°F) cold start capability			700 mm (28") triple grouser track shoes		•
	•	-	3.05 mt (6,720 lb) counterweight		•
Electric fuel priming pump	•		3.57 mt (7,870 lb) counterweight		

Not all features are available in all regions. Please check with your local Cat dealer for specific offering availability in your area. For additional information, refer to the Technical Specifications brochures for the 317 available at www.cat.com or your Cat dealer.

For more complete information on Cat products, dealer services and industry solutions, visit us on the web at www.cat.com.

© 2022 Caterpillar. All Rights Reserved.

 $\label{eq:VisionLink} VisionLink^{\circledast} \mbox{ is a trademark of Caterpillar Inc., registered in the United States and in other countries.}$ 

Materials and specifications are subject to change without notice. Featured machines in photos may include additional equipment. See your Cat dealer for available options.

CAT, CATERPILLAR, LET'S DO THE WORK, their respective logos, Product Link, S·O·S, "Caterpillar Corporate Yellow", the "Power Edge" and Cat "Modern Hex" trade dress as well as corporate and product identity used herein, are trademarks of Caterpillar and may not be used without permission. www.cat.com www.caterpillar.com AEX03120-02 Replaces AEX03120-01 Build Number: 07C (N Am)

