DVG52M7750V

SAMSUNG

Samsung Gas Dryer

7.4 cu. ft. Capacity DOE



Available Colors



Black Stainless Steel (shown)

Signature Features

2017 ENERGY STAR® Certified

• Meets the strict 2017 energy efficiency specifications and standards.

Multi-Steam Technology

• Steam away wrinkles, odors, bacteria and static.

Eco Dry

• Uses up to 25% less energy for every load.



Multi-Steam Technology



Eco Dry

Features

- 2017 ENERGY STAR[®] Certified
- Multi-Steam Technology
- Eco Dry
- Sensor Dry
- Smart Care
- 13 Preset Dry Cycles
- 11 Options
- Interior Drum Light
- 7.4 cu. ft. Capacity
- LED Display: Ice Blue
- Reversible See-Through Door
- Wrinkle Prevent Option
- 3-Way Venting
- Powder Coat Interior

Convenience

- Child Lock
- Filter Check Indicator

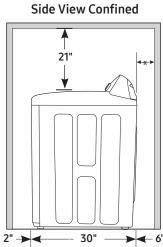
DVG52M7750V

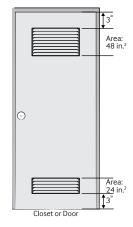
Samsung Gas Dryer

7.4 cu. ft. Capacity DOE

Installation Specifications

Recessed Area





27

1" →

Minimum clearances for closets and alcoves:

- 1"

Alcove or closet installation

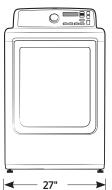
Sides – 1" Top – 21" Rear – 6" Closet Front – 2"

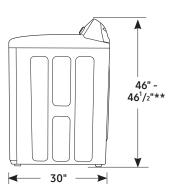
27'

If the washer and dryer are installed together, the closet front must have at least a 72-inch² unobstructed air opening. Your washer alone does not require a specific air opening.

*Required spacing (External exhaust elbow may require additional space.)

Dimensions





SAMSUNG

3-Way Venting

13 Preset Dry Cycles:

Steam Refresh, Steam Sanitize, Steam Wrinkle Away, Normal, Heavy Duty, Towels, Permanent Press, Bedding, Delicates, Active Wear, Time Dry, Air Fluff, Quick Dry

11 Options:

Mixed Load Bell, Wrinkle Prevent, Adjust Time (Up), Adjust Time (Down), My Cycle, Child Lock, Sound On/Off, Anti-Static, Eco Dry, Smart Care, Drum Light

5 Temperature Settings:

High, Medium, Medium Low, Low, Extra Low

5 Dry Levels:

White

Very Dry, More Dry, Normal Dry, Less Dry, Damp Dry

2 Sound Level Settings: On/Off

Warranty One (1) Year Parts and Labor

Product Dimensions & Weight (WxHxD)

Dimensions: 27" x 46" x 30" Weight: 121.3 lbs

Shipping Dimensions & Weight (WxHxD)

Dimensions: 29⁹/₁₆" x 48³/₁₆" x 31³/₁₆" Weight: 130.1 lbs

Gas	Model #	UPC Code
Black Stainless Steel	DVG52M7750V	887276197029
White	DVG52M7750W	887276197036
Electric		
Black Stainless Steel	DVE52M7750V	887276196855
White	DVE52M7750W	887276196862
Matching Washer		
Black Stainless Steel	WA52M7750AV	887276196428

WA52M7750AW 887276196435

**Adjustable height depending on leveling feet.

Actual color may vary. Design, specifications, and color availability are subject to change without notice. Non-metric weights and measurements are approximate.

©2018 Samsung Electronics America, Inc. 85 Challenger Road, Ridgefield Park, NJ 07660. Tel: 800-SAMSUNG. samsung.com. Samsung is a registered trademark of Samsung Electronics Co., Ltd.