Uninterruptible Power Supply (UPS)





UPS 300 SERIES FLYWHEEL SINGLE MODULE SYSTEM

300 kVA / 240 kW, 60 Hz

Caterpillar is leading the power generation marketplace with Power Quality Solutions engineered to deliver unmatched flexibility, expandability, reliability, and cost effectiveness.

FEATURES

PRODUCT FEATURES

- Smallest available footprint
- 98% total system efficiency
- Simple cost-effective installation
- · Redundant architecture
- Low service and maintenance
- Cost-effective lifecycle cost
- Harmonic cancellation
- Transient protection
- High-speed voltage regulation
- Power factor correction
- Low input current distortion
- Top and bottom cable entry
- 40° C rating on entire system
- Rapid recharge time
- Utilizes flywheel energy storage technology
- Color Touch-screen operator interface

RELIABLE POWER PROTECTION FOR CRITICAL APPLICATIONS

Cat[®] UPS systems provide constant power protection against surges, sags, and power interruptions that can disrupt operations or cause loss of valuable data or system capacity. Additionally, the use of the optional generator set start module can dramatically increase generator set starting reliability in a continuous power configuration.

SUPERIOR DESIGN

Superior system design and the use of robust digital components throughout the system yield the most reliable and trouble-free UPS system on the market. Protection is delivered in the industry's smallest package with the highest efficiency and superior performance.

LOWER TOTAL COST

The high operating efficiency means yearly savings versus traditional battery UPS products. In addition, lower Cat UPS heat rejection reduces up front HVAC costs and electrical consumption over the life of the product.

GENERATOR SET INTEGRATION

By cancelling harmonic distortion, the 300 Series operates seamlessly with generator sets to provide a higher total electrical load capacity without over sizing the generator set. The 300 Series effectively insulates the generator set from block loads and transient, and can improve its fault clearing capabilities. Programmable integration with standby generator sets assures greater system reliability and improves the total system operation.

WORLDWIDE PRODUCT SUPPORT

- Parts Distribution Centers are located worldwide with available service support through Caterpillar and the Cat Dealer Network.
- Factory certified service technicians are trained to support every aspect of your Cat UPS system.

Uninterruptible Power Supply (UPS)



STANDARD EQUIPMENT

- Flywheel energy storage
- IGBT based Bi-directional converter
- Integral modem remote communication
- Local Emergency Power Off (EPO)
- Remote notification and monitoring via Ethernet and e-mail
- RS232 or RS485 serial connection
- UPS view-real time monitoring software
- 10" color touch-screen operator interface
- Programmable input and output contacts
- · Redundant cooling fans
- Top/bottom cable entry
- · Back feed protection
- Static bypass switch

OPTIONAL EQUIPMENT

- 24-volt DC, genset start module
- SNMP/MODBUS communications
- Remote status panel (8 status LED's)
- 4-wire input and output
- Remote Emergency Power Off (REPO)
- Internal Maintenance Bypass

LEHE4948-04 2

Uninterruptible Power Supply (UPS)



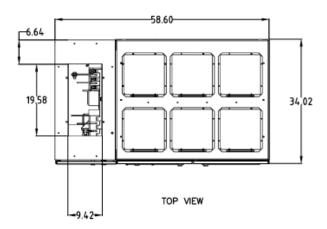
TECHNICAL DATA

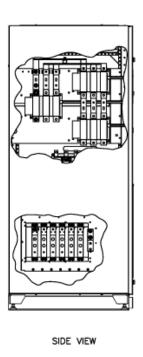
Normal AC Input		
Maximum kVA (kW)	300 (240)	
	480 VAC 3-Phase, 3 wire plus ground	
Input Voltage	(4-wire optional)	
Input Voltage Range	+10% / -15% (programmable)	
Frequency	60 Hz (+/- 10% max - programmable)	-
Input Power Factor	0.99 at rated load and nominal voltage	
Input Current at 480 VAC (amps)	299	-
Maximum Continuous Input Current (amps)	400	
Maximum Non-Continuous Input Current (amps)	420	
Harmonic Current Distortion		
Linear load	<3% at 100% resistive load	
Non-linear load	<8% with 100% load	
Walk-in	1 to 15 seconds (programmable)	-
Output	The state of the s	
Output Voltage	480 VAC 3-Phase, 3 wire plus ground	
Output Current at 480 VAC (amps)	361	
Voltage Regulation (Steady-state)	+/- 1% of nominal for +/- 10% input	
Voltage Regulation (Transient)	+/- 1% within 50 milliseconds for 100% load s	sten
Frequency	50/60 Hz (mains synchronized) normal operat	
Voltage Distortion (THD)	<3% linear loads and <5% 100% non-linear lo	
Flywheel Mode	+/- 1% steady state	raao
,	Adjustable from 0.2 Hz/second to 3.0 Hz/seco	ond
Slew Rate	Adjustable from 0.2 Hz/second to 5.0 Hz/seco	Jilu
Overload Capability (normal operation)		
Continuous	Up to 105%	
10 minutes	125%	
2 minutes	150%	
30 seconds	200%	
10 milliseconds	>200%	
Overall Efficiency		
System Efficiency	98%	
Environmental Conditions		
Acoustical Noise	<70 dBA at 1 meter	
Operating Temperature	0 to 40° C 32 to 104° F	
Storage Temperature	-25 to 70° C -13 to 158° F	
Operating Humidity	5-95% non-condensing	
Operating Altitude	Up to 914 meters	
Heat Rejection BTU/Hr (kW)	20992 (6.2)	
Standards and Approvals		
Certifications	UL 1778 listed, EN62040-3, CUL CAN/CSA 2	2.2
Surge Withstand	Meets IEEE 578 / ANSI C62.41	
Dimensions and Weights		
Physical Depth	865 mm 34.0 in	
Physical Width	1488 mm 58.6 in	
Physical Height	1981 mm 78.0 in	
Physical Weight	2495 kg 5500 lbs	
	52	
Ride Through Time (Seconds)	52 28	
Ride Through Time (Seconds) 25% Load		

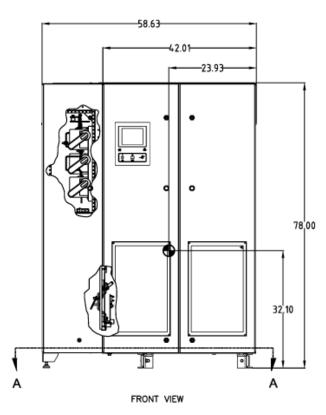
LEHE4948-04 3



3 WIRE







Information contained in this publication may be considered confidential. Discretion is recommended when distributing.

Materials and specifications are subject to change without notice.

CAT, CATERPILLAR, their respective logos, "Caterpillar Yellow," the "Power Edge" trade dress as well as corporate and product identity used herein, are trademarks of Caterpillar and may not be used without permission.

www.Cat-ElectricPower.com