
Cat® C175-16

Diesel Generator Sets





Bore – mm (in)	175 (6.89)
Stroke – mm (in)	220 (8.66)
Displacement – L (in³)	84.7 (5167)
Compression Ratio	16.7:1
Aspiration	TA
Fuel System	EUI
Governor Type	ADEM™ A4

Image shown may not reflect actual configuration

Standby 60 Hz ekW (kVA)	Mission Critical 60 Hz ekW (kVA)	Prime 60 Hz ekW (kVA)	Continuous 60 Hz ekW (kVA)	Emissions Performance
3100 (3875)	3100 (3875)	2825 (3531)	2600 (3250)	U.S. EPA Tier 4 Final

Features

Cat® Diesel Engine

- Meets U.S. EPA Tier 4 Final emission standards
- Reliable performance proven in thousands of applications worldwide
- Certified alternative fuels including Hydrotreated Vegetable Oil (HVO), Renewable Diesel (RD) and Hydrotreated Renewable Diesel (HRD) which meet EN 15940 or ASTM D975 can be used or blended with EN 590 diesel

Generator Set Package

- Accepts 100% block load in one step and meets NFPA 110 loading requirements
- Conforms to ISO 8528-5 G3 load acceptance requirements
- Reliability verified through torsional vibration, fuel consumption, oil consumption, transient performance, and endurance testing

Alternators

- Superior motor starting capability minimizes need for oversizing generator
- Designed to match performance and output characteristics of Cat diesel engines

Cooling System

- Cooling systems available to operate in ambient temperatures up to 50°C (122°F)
- · Tested to ensure proper generator set cooling

Clean Emissions Module

- Diesel oxidation catalyst for particulate matter (PM) and hydrocarbon (HC) control
- Selective catalytic reduction (SCR) for nitrogen oxides (NOx) control
- Integrated electronics for monitoring, protection, and closed loop NOx control

Cat Energy Control System (ECS)

- User-friendly interface and navigation
- Scalable system to meet a wide range of installation requirements
- Expansion modules and site specific programming for specific customer requirements
- · Graphical touchscreen display
- Easily upgradeable

Warranty

- 24 months/1000-hour warranty for standby and mission critical ratings
- 12 months/unlimited hour warranty for prime and continuous ratings
- Extended service protection is available to provide extended coverage options

Worldwide Product Support

- Cat dealers have over 1,800 dealer branch stores operating in 200 countries
- Your local Cat dealer provides extensive post-sale support, including maintenance and repair agreements

Financing

- Caterpillar offers an array of financial products to help you succeed through financial service excellence
- Options include loans, finance lease, operating lease, working capital, and revolving line of credit
- Contact your local Cat dealer for availability in your region

LEHE1809-08 Page 1 of 4



Standard and Optional Equipment

Engine	Power Termination	Vibration Isolators		
Air Cleaner ☐ Single element ☐ Dual element	Type □ Bus bar □ Circuit breaker □ 4000A □ 5000A	□ Rubber□ Spring□ Seismic rated		
Starting ☐ Standard batteries	UL DIEC	Cat Connect		
☐ Oversized batteries ☐ Standard electric starter(s) ☐ Dual electric starter(s)	☐ 3-pole ☐ Electrically operated **Trip Unit**	Connectivity ☐ Ethernet ☐ Cellular		
☐ Air starter(s)☐ Jacket water heater	□ LSI □ LSI-G □ LSIG-P	Extended Service Options		
Alternator	Control System	Terms ☐ 2 year (prime)		
Output voltage □ 480V □ 6900V □ 600V □ 12470V	Controller □ Cat ECS 100 □ EMCP 4.4	☐ 3 year ☐ 5 year ☐ 10 year		
□ 4160V □ 13200V □ 6300V □ 13800V □ 6600V	Attachments ☐ Local annunciator module ☐ Remote annunciator module	Coverage ☐ Silver ☐ Gold		
Temperature Rise (over 40°C ambient) □ 150°C	☐ Expansion I/O module ☐ Remote monitoring software	☐ Platinum ☐ Platinum Plus		
□ 125°C/130°C	Charging	Ancillary Equipment		
□ 105°C □ 80°C	☐ Battery charger – 20A ☐ Battery charger – 35A	□ Automatic transfer switch (ATS)		
Winding type ☐ Form wound	☐ Battery charger – 50A	□ Paralleling switchgear□ Paralleling controls		
Excitation		Certifications		
☐ Permanent magnet (PM)		□ IBC seismic certification		
Attachments□ Anti-condensation heater□ Stator and bearing temperature		☐ OSHPD pre-approval		

Note: Some options may not be available on all models. Certifications may not be available with all model configurations. Consult factory for availability.

monitoring and protection

LEHE1809-08 Page 2 of 4

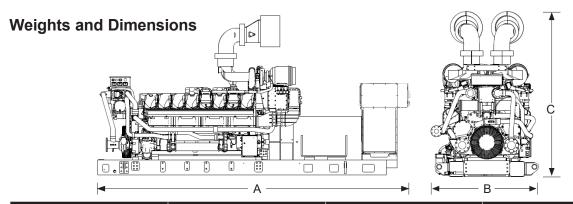


Package Performance

Performance	Sta	andby	Missio	n Critical	Р	rime	Cont	inuous
Frequency	60	0 Hz	60	0 Hz	6) Hz	60) Hz
Gen set power rating without fan	310	0 ekW	310	0 ekW	282	5 ekW	260	0 ekW
Gen set power rating without fan @ 0.8 power factor	387	75 kVA	387	75 kVA	353	1 kVA	325	0 kVA
Emissions	Tier	4 Final	Tier	4 Final	Tier	4 Final	Tier	4 Final
Performance number	DM8	952-05	EM0	314-05	DM8	953-07	DM8	954-05
Fuel Consumption								
100% load with fan – L/hr (gal/hr)	765.2	(202.1)	765.2	(202.1)	691.5	(182.7)	637.8	(168.5)
75% load with fan – L/hr (gal/hr)	592.2	(156.4)	592.2	(156.4)	543.6	(143.6)	513.2	(135.6)
50% load with fan – L/hr (gal/hr)	441.4	(116.6)	441.4	(116.6)	411.9	(108.8)	387.6	(102.4)
25% load with fan – L/hr (gal/hr)	266.5	(70.4)	266.5	(70.4)	249.4	(65.9)	234.9	(62.0)
Diesel Exhaust Fluid (DEF) Consumption								
100% load with fan – L/hr (gal/hr)	50.7	(13.4)	50.7	(13.4)	45.6	(12.0)	39.0	(10.3)
75% load with fan – L/hr (gal/hr)	29.4	(7.8)	29.4	(7.8)	25.0	(6.6)	21.6	(5.7)
50% load with fan – L/hr (gal/hr)	15.0	(4.0)	15.0	(4.0)	13.3	(3.5)	12.1	(3.2)
25% load with fan – L/hr (gal/hr)	6.9	(1.8)	6.9	(1.8)	6.4	(1.7)	6.1	(1.6)
Cooling System								
Engine coolant capacity – L (gal)	303.5	(80.2)	303.5	(80.2)	303.5	(80.2)	303.5	(80.2)
Inlet Air								
Combustion air inlet flow rate – m³/min (cfm)	259.3	(9155.5)	259.3	(9155.5)	242.7	(8569.3)	230.5	(8137.8)
Exhaust System								
Exhaust stack gas temperature – °C (°F)	472.3	(882.2)	472.3	(882.2)	460.0	(859.9)	452.7	(846.8)
Exhaust gas flow rate – m³/min (cfm)	667.2	(23559.3)	667.2	(23559.3)	610.0	(21538.6)	570.3	(20139.0)
Exhaust system backpressure (maximum allowable) – kPa (in. water)	6.7	(27.0)	6.7	(27.0)	6.7	(27.0)	6.7	(27.0)
CEM outlet temperature – °C (°F)	465.5	(869.9)	465.5	(869.9)	451.1	(844.0)	444.0	(831.2)
Heat Rejection								
Heat rejection to jacket water – kW (Btu/min)	1373	(78082)	1373	(78082)	1229	(69892)	1125	(63970)
Heat rejection to exhaust (total) – kW (Btu/min)	3112	(176978)	3112	(176978)	2796	(158984)	2587	(147107)
Heat rejection to aftercooler – kW (Btu/min)	379	(21577)	379	(21577)	329	(18724)	296	(16809)
Heat rejection to atmosphere from engine – kW (Btu/min)	175	(9979)	175	(9979)	167	(9498)	162	(9237)
Heat rejection to atmosphere from CEM – kW (Btu/min)	53	(3026)	53	(3026)	48	(2756)	45	(2534)
Heat rejection from alternator – kW (Btu/min)	119	(6773)	119	(6773)	109	(6170)	94	(5363)

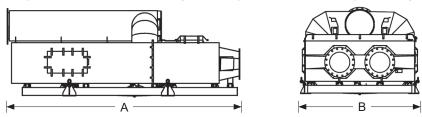
LEHE1809-08 Page 3 of 4





Dim "A"	Dim "B"	Dim "C"	Dry Weight
mm (in)	mm (in)	mm (in)	kg (lb)
6385 (251.4)	2101 (82.7)	3231 (127.2)	19 391 (42,750)

Note: For reference only. Do not use for installation design. Contact your local Cat dealer for precise weights and dimensions.



Dim "A"	Dim "B"	Dim "C"	Dry Weight
mm (in)	mm (in)	mm (in)	kg (lb)
4579 (180.3)	2361 (92.9)	1735 (68.3)	

Ratings Definitions

Standby

Output available with varying load for the duration of the interruption of the normal source power. Average power output is 70% of the standby rated ekW. Typical operation is 200 hours per year, with maximum expected usage of 500 hours per year.

Mission Critical

Output available with varying load for the duration of the interruption of the normal source power. Average power output is 85% of the mission critical rated ekW. Typical peak demand up to 100% of rated ekW for up to 5% of the operating time. Typical operation is 200 hours per year, with maximum expected usage of 500 hours per year.

Prime

Output available with varying load for an unlimited time. Average power output is 70% of the prime rated ekW. Typical peak demand is 100% of prime rated ekW with 10% overload capability for emergency use for a maximum of 1 hour in 12. Overload operation cannot exceed 25 hours per year.

Continuous

Output available with non-varying load for an unlimited time. Average power output is 70-100% of the continuous rated ekW. Typical peak demand is 100% of continuous rated ekW for 100% of the operating hours.

Applicable Codes and Standards

AS 1359, UL 489, UL 869A, IBC, IEC 60034-1, ISO 3046, ISO 8528, NEMA MG1-22, NEMA MG1-33, 2014/35/EU, 2006/42/EC, 2014/30/EU and facilitates compliance to NFPA 37, NFPA 70, NFPA 99, NFPA 110.

Note: Codes may not be available in all model configurations. Please consult your local Cat dealer for availability.

Data Center Applications

- All ratings Tier III/Tier IV compliant per Uptime Institute requirements.
- All ratings ANSI/TIA-942 compliant for Rated-1 through Rated-4 data centers.

Fuel Rates

Fuel consumption reported in accordance with ISO 3046-1, based on fuel oil of 35° API [16°C (60°F)] gravity having an LHV of 42,780 kJ/kg (18,390 Btu/lb) when used at 15°C (59°F) and weighing 850 g/liter (7.0936 lbs/U.S. gal.) All fuel consumption values refer to rated engine power.

www.cat.com/electricpower

©2023 Caterpillar All rights reserved.

Materials and specifications are subject to change without notice. The International System of Units (SI) is used in this publication.