Cat® DG250 GC SPARK-IGNITED GENERATOR SETS





Image shown may not reflect actual configuration.

Standby/Demand Response 230 ekW

288 kVA - 60 Hz

UL2200: Evaluated by ETL to UL Standard for Safety UL2200 **CSA:** Designed in accordance to CSA22.2 standards

NFPA: Facilitates compliance with NFPA110

Type 10: Product was tested to NFPA110 Type 10

BENEFITS & FEATURES

CAT® GENERATOR SET PACKAGE

Cat natural gas fuel generator sets deliver dependable, clean, economical power even in the most demanding conditions. Cat generator sets are available in a wide range of configurations with optional equipment. Cat generator sets are designed, engineered, and manufactured for optimal performance. All major components are tested individually. Once assembled, the entire unit is tested at and above 100% of rated load for safety and operation. The generator set facilitates compliance with NFPA 110 and meets ISO 8528-5 requirements for transient response.

These complete, ready-to-run packages have another distinct advantage. They all come with the comprehensive service and support of Cat dealers — beginning with prompt delivery and ongoing support throughout the life of the generator set.

ENGINES

The spark-ignited engines features include Cat air filter (dry, disposable), radiator outlet duct adapter, oil filters, flexible exhaust connection (open generator sets), and are factory filled with Caterpillar approved oil and extended life coolant.

COOLING SYSTEM

The cooling system is designed to operate in 50°C/122°F ambient temperatures. It has been designed and tested to ensure proper generator set cooling, and includes the radiator, fan, belts, and all guarding installed as standard. Contact your Cat dealer for specific ambient and altitude capabilities.

ALTERNATOR

Full load capacity, three-phase, 12 lead, and reconnectable alternator built for extended, dependable life. Features include permanent magnet excitation, amortisseur winding, skewed stator, voltage adjustment through the EMCP controller, Class H winding insulation, and 2/3 pitch incorporated.

EMCP CONTROL PANELS

The Cat EMCP 4.2B control panel is fully equipped with all necessary engine gauges, AC meters, and warnings, providing expanded generator set protection and monitoring. Additional monitoring and expansion modules provide control and protection for critical installations and applications.

SPECIFICATIONS

ENGINE SPECIFICATIONS

Engine Model	14.2 L, In-line 6, 4-cycle
Bore x Stroke	135 mm x 165 mm (5.31 in x 6.50 in)
Displacement	14.17 L (864.71 in³)
Compression Ratio	9.5:1
Aspiration	Turbocharged-Aftercooled
Fuel System	Carburetor, Down Draft
Governor	Electronic
Fuel Type	Natural Gas
Emission Certifications	U.S. EPA Certified for Non-Emergency
Rated Engine Speed	1800 rpm

GENERATOR SET SPECIFICATIONS

Sealed Bearings, Brushless, IP21
2/3 Pitch
4
120/208, 120/240, 277/480, 346/600 VAC (3-phase)
60 Hz
Class H
Full Digital
Permanent Magnet Excitation
± 0.25%
<5%

LEHE1590-05 Page 1 of 4

DG250 GC SPARK-IGNITED GENERATOR SETS



STANDARD EQUIPMENT

	General:
	Oil drain extension
	Air cleaner
	Fan guard
	Stainless steel flexible exhaust connection
	Critical exhaust silencer
	Factory-filled oil
	Radiator duct adapter (open set only)
	Fuel System:
	Primary and secondary fuel shutoff
	Flexible fuel line — NPT connection
Engine	Cooling System:
System	Closed coolant recovery system
	UV/ozone resistant hoses
	Factory-installed radiator
	Radiator drain extension
	• 50/50 ethylene glycol antifreeze
	Engine Electrical System:
	Battery charging alternator
	Battery cables
	Battery tray
	Solenoid activated starter motor
	Rubber-booted engine electrical connections Class H insulation material
	2/3 pitch
	Skewed stator
Alternator	
System	Permanent magnet excitation
	Sealed bearings
	Amortisseur winding
	Full-load capacity alternator
	Internal generator set vibration isolation
	Separation of circuits – high/low voltage
	Separation of circuits – multiple breakers
Generator Set	Wrapped exhaust piping
	Standard factory testing
	2-year limited warranty (standby rated units)
	Silencer mounted in the discharge hood
	(enclosed only)
	Rust-proof fasteners with nylon washers to
	protect finish
	High performance sound-absorbing material
Enclosure	Gasketed doors
(if selected)	Stamped air-intake louvers
	Air discharge hoods for radiator-upward pointing
	Stainless steel lift-off door hinges
	Stainless steel lockable handles

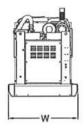
CONFIGURABLE OPTIONS

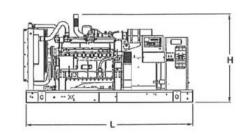
	General:
	Engine block heater
	Oil heater
Engine	Air filter restriction indicator
System	Stone guard (open set only)
,	Engine Electrical System:
	20A UL battery charger
	Battery warmer
	Alternator upsizing
Alternator	Anti-condensation heater
System	Tropical coating
	Extended factory testing (3-phase only)
	8-position load center
C	
Generator Set	2-year comprehensive extended warranty
	5-year limited extended warranty
	5-year comprehensive extended warranty Main line circuit breaker
Circuit	Trially line direct product
Breaker	2nd main line circuit breaker
Options	Shunt trip and auxiliary contact
	Electronic trip breakers
	Standard enclosure
	Level 1 sound attenuation
	Level 2 sound attenuation
	Level 3 sound attenuation
	Steel enclosure
Enclosure	Aluminum enclosure
	150 mph wind kit
	12 VDC enclosure lighting kit
	120 VAC enclosure lighting kit
	AC/DC enclosure lighting kit
	Door alarm switch
	16-light remote annunciator
	Oil temperature sender with indication alarm
	Remote E-stop (break glass-type, surface mount)
	Remote E-stop (red mushroom-type, surface
Control	mount)
System	Remote E-stop (red mushroom-type, flush mount
	Remote communication – modem
	Remote communication – ethernet
	10A run relay
	Ground fault indication and protection functions

LEHE1590-05 Page 2 of 4



WEIGHTS & DIMENSIONS*

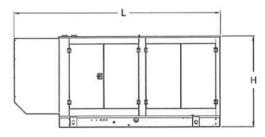




OPEN SET (Includes Exhaust Flex)

L x W x H in (mm)	138.74 (3524.1) x 57.6 (1463.1) x 68.04 (1728.3)
Weight lbs (kg)	6364 (2887)
Sound Level (dBA*)	84.1

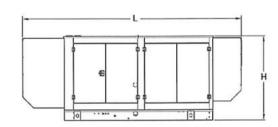




STANDARD ENCLOSURE


L x W x H in (mm)	174.7 (4437.4) x 52.98 (1345.7) x 77.8 (1976.1)
Weight lbs (kg)	Steel: 7538 (3420) Aluminum: 6765 (3069)
Sound Level (dBA*)	81.3

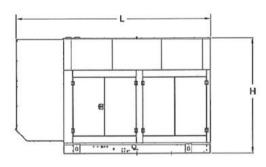




LEVEL 1 ACOUSTIC ENCLOSURE

L x W x H in (mm)	200.19 (5084.7) x 57.49 (1460.4) x 77.80 (1976.1)
Weight lbs (kg)	Steel: 8094 (3672) Aluminum: 6955 (3155)
Sound Level (dBA*)	76.4

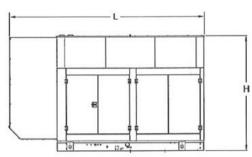




LEVEL 2 ACOUSTIC ENCLOSURE

L x W x H in (mm)	180.65 (4588.4) x 57.49 (1460.4) x 107.3 (2725.4)
Weight lbs (kg)	Steel: 8656 (3927) Aluminum: 7156 (3246)
Sound Level (dBA*)	71.6





LEVEL 3 ACOUSTIC ENCLOSURE

L x W x H in (mm)	207.2 (5264) x 63.7 (1618) x 128.90 (3275)
Weight lbs (kg)	Steel: 10990 (4984) Aluminum: 9976 (4525)
Sound Level (dBA*)	70.3

LEHE1590-05 Page 3 of 4

DG250 GC SPARK-IGNITED GENERATOR SETS



EMCP 4.2B CONTROL PANEL FEATURES:



- Control-panel-provided power metering and protective relaying along with engine and generator control and monitoring.
- Embedded with programmable logic controller (PLC) functionality, which enables the generator set to monitor and control other equipment within the operation.
- Includes inputs to collect supplementary data for the PLC to
 process when operating the generator set and activating external
 equipment. On a remote location without the ability to supply
 power to the battery charger, the PLC would likewise monitor the
 battery voltage to start and stop the machine to preserve battery,
 ensuring the unit is ready to run when needed.

FINANCING

Caterpillar offers an array of financial products to help you succeed through financial service excellence. Options include loans, finance lease, operating lease, working capital, and revolving line of credit. Contact your local Cat dealer for availability in your region.

WORLDWIDE PRODUCT SUPPORT

Cat dealers provide extensive post-sale support including maintenance and repair agreements. Cat dealers have over 1,800 dealer branch stores operating in 200 countries. The Cat $S \bullet O \bullet S^{SM}$ program effectively detects internal engine component condition, even the presence of unwanted fluids and combustion by-products.

DEFINITIONS AND CONDITIONS

Applicable Codes and Standards: CSA C22.2 No 100-04, UL 489, UL 869, UL 2200, NFPA 37, NFPA 70, NFPA 99, NFPA 110, IBC, IEC60034-1, ISO3046, ISO8528, NEMA MG 1-22, NEMA MG 1-33.

Standby/Demand Response: Output available with varying load for the duration of the interruption of the normal source power. Average power output is 70% of the standby/demand response power rating. Typical operation is 200 hours per year, with maximum expected usage of 500 hours per year.

Deration: For power deration rates reference, please consult Cat LEHE1699-00.

Ratings are based on SAE J1349 standard conditions. These ratings also apply at ISO3046 standard conditions.

Fuel Rates are based on heat value for natural gas of 1015 BTU/SCF @77°F (25°C) and 328 ft (100 m) above sea level. Additional ratings may be available for specific customer requirements, contact your Cat representative for details.

as corporate and product identity used herein, are trademarks of Caterpillar and may not be used without permission.

LET'S DO THE WORK.

www.cat.com/electricpower