

# Cat<sup>®</sup> TH3510D

AG HANDLER

#### FEATURES:

- Engine Options Choose the right engine for you two fuel efficient Cat® engines are available to suit a wide range of applications.
- Transmission Options The Cat TH3510D features a 6 speed powershift transmission to give exceptional performance when towing trailers on the road.
- Frame, Boom and Linkage Designed for durability. Easy to access greasing points mean a long, trouble free life for the machine. A Z-bar linkage with 150 degrees of coupler rotation delivers powerful breakout forces and fast cycle times.
- Powerful Hydraulics A variable displacement piston pump matched to a high performance flow sharing valve makes multi functioning easy. The load sensing system means excellent fuel economy, as the pump only works when required.
- Cab The cab is designed with a multi function joystick that gives the operator a comfortable working environment. The unique "Operator Preferences" feature allows the machine to be tuned to suit individual operators. Options include a heated air suspension seat, large display screen with pre-loaded load charts, rear view camera, reversing sensors and air conditioning.

## **Specifications**

#### **Engine**

	Standard	Optional
Model*	Cat C4.4 ACERT™	Cat C4.4 ACERT
Gross power	74.5 kW (100 hp/bhp)	96.5 kW (129 hp/bhp)
Max torque	410 N·m	514 N·m
Bore	105 mm	105 mm
Stroke	127 mm	127 mm
Displacement	4.4 L	4.4 L

<sup>\*</sup>Meets EU Stage IIIA equivalent emission standards.

#### Weights

Operating Weight with Carriage and Forks\* 9006 kg

\*Represents machine configuration of 96.5 kW (129 hp/bhp) engine on standard 15.5/80-24 16 ply tires.

#### **Operating Specifications**

operating operations	
Rated Load Capacity	3500 kg
Maximum Lift Height	9.5 m
Capacity at Maximum Lift Height	770 kg
Maximum Forward Reach	6.6 m
Capacity at Maximum Forward Reach	500 kg
Outside Turning Radius over Tires	3.85 m
Outside Turning Radius over Forks	4.88 m

#### **Service Refill Capacities**

Fuel Tank 148 L Hydraulic Tank 120 L

#### **Brakes**

Service Brakes
Oil immersed multi disc on both axles
Parking Brake
Mechanically actuated on front axle service brakes

#### Transmission\*

Туре	Four or six speed power shift
Forward	
1	5.7 km/h
2	8.6 km/h
3	11.2 km/h
4	16.6 km/h
5	25.3 km/h
6	40 km/h
Reverse	
1	5.7 km/h
2	11.2 km/h
3	25.3 km/h

<sup>\*</sup>Travel speed is subject to machine configuration.



# **TH3510D Ag Handler**

#### **Electrical**

Battery	1 × 12V 1,000 CCA Battery
Alternator Output	12V/150A

### Hydraulic System

ilyuluulic oysteili	
System Type	Load Sensing, Closed Center
Pump Type	Variable Flow, Axial Piston
Maximum Pump Capacity	140 L/min
System Pressure	260 bar
Auxiliary Hydraulic Pressure	245 bar
Auxiliary Hydraulic Flow	
Boom Head – Intermittent	95 L/min
Boom Head – Continuous	95 L/min
Machine Rear	80 L/min

#### **Boom Performance**

Doom i onomanoo		
Boom Up	8 sec	
Boom Down	6.5 sec	
Tele Out	11 sec	
Tele In	10.5 sec	
Crowd Forward (Dump)	3 sec	
Crowd Backward	3.5 sec	
Combined		
Up and Out	24 sec	
Down and In	12.8 sec	

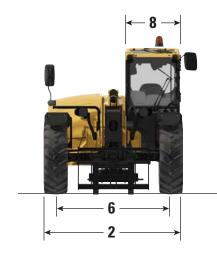
#### **Axles**


Front Axle	High bias, planetary reduction hubs with limited slip differential
Rear Axle	Open differential with planetary reduction hubs

Tires	
Standard	Mitas 15.5/80-24 16 ply
Options	Michelin 15.5 R25 XHA
•	Michelin 460/70 R24 XMCL
	Michelin 500/70 R24 XMCL
	Michelin 440/80 24 Power CL
	Michelin 400/80 24 Power CL
	Michelin 460/70 R24 Bibload
	Firestone Duraforce
	13 × 24 Solid Tires

#### **Performance**

i Giluillalice		
Drawbar Pull		
74.5 kW/100 hp Engine	68 kN	
96.5 kW/129 hp Engine	90 kN	
Boom Breakout Force	41 kN	
Bucket Breakout Force	62 kN	
Quick Coupler Rotation	152°	
Noise Levels		
In Cab	74 dB(A)	
External	106 dB(A)	
Towable Mass		
Hydraulically Braked	12 000 kg	





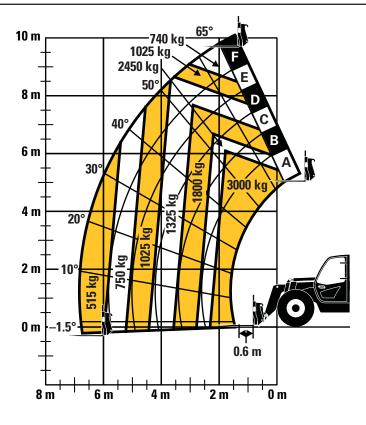
#### **Dimensions** (All dimensions are approximate.)

1 Overall Length to Front of Carriage	5300 mm
2 Overall Width (standard tires)	2382 mm
3 Overall Height (standard tires)*	2475 mm
4 Wheelbase	3165 mm
5 Ground Clearance	430 mm
6 Track	1988 mm

*Add	200 mm for beacon.
Add	40 mm for top guard

7 Overhang	1000 mm
8 Cab Width	900 mm
9 Machine Length	5260 mm
10 Departure Angle	60°
11 Maximum Fork Crowd Angle	24°
12 Maximum Fork Dump Angle	128°

#### **Load Chart and Dimensions**



#### **NOTICE**

Rated lift capacities shown are with machine equipped with carriage and pallet forks. The machine must be level on a firm surface with undamaged, properly inflated tires. Machine specifications and stability are based on rated lift capacities at specific boom angles and boom lengths. (If specifications are critical, the proposed application should be discussed with your dealer.)

DO NOT exceed rated lift capacity loads, as unstable and dangerous machine conditions will result.

DO NOT tip the machine forward to determine the allowable load.

Use only approved attachments with proper material handler model/attachment load capacity charts displayed in the operator's cab.

Due to continuous product improvements, machine specifications and/or equipment changes may be made without prior notification.

# TH3510D Ag Handler

Standard and Optional Equipment (Standard and Optional equipment may vary. Consult your Cat dealer for details.)

	Standard	Optional
Cab ROPS and FOPS		
Longitudinal Stability Indicator	✓	_
LMIS (Longitudinal Moment Indicator)	✓	
Reversing Camera	_	✓
Reversing Sensors	_	✓
Large Electronic Display Screen	_	✓
Sunscreen	✓	
Mechanical Suspension Seat with Seat Belt	✓	
Air Suspension Seat with Seat Belt	_	✓
Heated Air Suspension Seat with Seat Belt	_	✓
Roof Wiper	✓	
Screen Guard	_	✓
Roof Guard	✓	
Heater/De-mister	✓	_
Air Conditioning	_	✓
Engine Speed Set	✓	
Multi Function Joystick Controller with FNR	✓	
Column Mounted FNR Lever	_	✓
Front and Rear Windscreen Wipers	✓	
Mechanical Parking Brake	✓	
SAHR Parking Brake		✓
Electrical		
1 × 12V 1,000 CCA Battery	✓	_
2 × 12V 815 CCA Batteries	_	✓
Block Heater 240 Volt	_	✓
Work Lights, 4 × Cab Mounted		-/
(2 front, 2 rear) $2 \times Boom Mounted$		
Product Link™ Ready, Version 641		✓
Seven (7) Pin Trailer Service		✓
Reverse Alarm	✓	
Rotating Beacon	_	✓
Other Equipment		
Boom Brushes	✓	
Ride Control with Boom Float	_	✓
Single Auxiliary Service to Boom Head	✓	
2 <sup>nd</sup> Auxiliary Service to Boom Head	_	✓
Auxiliary Service to Rear	_	✓
Rear Hitch Mirror, Flat	_	✓
Rear Hitch Mirror, Convex		✓
Tool Box		✓
Boom Safety Brace		<b>√</b>

may vary. Contain your out dould not dotallo.		
	Standard	Optional
Tires		
Mitas 15.5/80-24 16 ply	✓	_
Michelin 460/70 R24 XMCL	_	✓
Michelin 500/70 R24 XMCL	_	✓
Michelin 400/80 24 Power CL	_	✓
Michelin 440/80 24 Power CL	_	✓
Michelin 460/70 R24 Bibload	_	✓
Michelin 15.5 R25 XHA	_	✓
Firestone Duraforce	_	✓
13 × 24 Solid Tires	_	✓
Tow Hitches		
Retrieval Hitch	_	✓
Hydraulic Pick Up Hitch	_	✓
EEC Manual Hitch	_	✓
EEC Automatic Hitch	_	✓
EEC Automatic Hitch with Piton	_	✓
Trailer Braking Valve	_	✓
Quick Couplers		
Manual Cat "IT" Interface	✓	_
Hydraulic Cat "IT" Interface	_	✓
O ''' 1 '111 1	1, 0	. 1 1

 Competitive couplers are available, please consult your Cat dealer for details.

ioi uctaiis.		
Work Tools		
Floating Fork Carriage	_	$\checkmark$
ISO Class 3 Fixed Fork Carriage	_	✓
Side Shift Carriage	_	✓
1 m³ General Purpose Bucket	_	✓
1.5 m <sup>3</sup> Rehandling Bucket	_	✓
1.0 m³ Multi Purpose Bucket	_	✓
2.0 m³ Grain Bucket	_	✓
2.5 m³ Grain Bucket	_	✓
3.0 m³ Grain Bucket	_	✓
Grapple Bucket	_	✓
Muck Fork and Grapple	_	✓
Bale Handler	_	✓
Sweeper Collector	_	✓

For more complete information on Cat products, dealer services, and industry solutions, visit us on the web at www.cat.com

AEHQ8108 (01-2018) (Aus)

© 2018 Caterpillar All rights reserved

Materials and specifications are subject to change without notice. Featured machines in photos may include additional equipment. See your Cat dealer for available options.

CAT, CATERPILLAR, SAFETY.CAT.COM, their respective logos, "Caterpillar Yellow" and the "Power Edge" trade dress, as well as corporate and product identity used herein, are trademarks of Caterpillar and may not be used without permission.

