

Cat[®] FH120

FACE HAULER

MAJOR **F**EATURES:

- Integrated battery lift mechanism simplifies battery change out, reducing change-out time.
- Major components designed and positioned for simplified service and minimal downtime.
- Optimum payload capacity giving you greater cost effective haulage per battery discharge.
- Tire and battery options to suit your application.

Specifications

General Data

Operating Height	1422-2133 mm	56-84 in
Frame Height	1168-1245 mm	46-49 in
Payload Capacity	17 tonnes	19 tons
Power Type	Battery	

Wheelbase

Empty Weights		
Without Battery	27 025 kg	59,580 lb
With 120-SSP110-19 Battery	37 566 kg	82,820 lb
With 120-SSP140-19 Battery	39 471 kg	87,020 lb

Design Gross Vehicle Weight

Cubic Meters/Cubic Feet Capacity: (Maximum Payload – Calculated)		
Heaped with No Sideboards	18.49 m ³	653 ft ³
Heaped with 50.8 mm (2 in) Sideboards	19.20 m ³	678 ft ³
Heaped with 101.6 mm (4 in) Sideboards	19.88 m ³	702 ft ³
Heaped with 152.4 mm (6 in) Sideboards	20.64 m ³	729 ft ³

Turning Radius

Steering Articulation	120 degrees to	120 degrees total	
Tram Speed (speed will vary			
depending on floor conditions)	0-9.66 km/h	0-6 mph	
Discharge Time	24 seconds		
Terrain Compensation	(+) 15 degree		
Articulation	(–) 10 degree		

Hydraulics and Controls

- Pressure-compensated pump hydraulic system for optimal performance
- Hydraulic component design and placement for ease of service and/or maintenance and fewer hydraulic components and hoses
- Bulkhead-mounted hosing for ease of service and/or maintenance
- Battery lift load-locking counterbalance valves for safety
- Tuned battery-lift shock absorption for ride comfort
- Battery-lift float function to ease battery change
- Auto-retract function to automatically return ejector to load position while tramming
- Larger brake release hand pump 8 to 10 pumps required
- 37.85 L/min (10 gal/min) powered and filtered hydraulic oil tank fill
- Service tees provided for ease of gauge installation to troubleshoot and/or service



FH120 Face Hauler

Hydraulics

Pump Motor

Mine-duty laminated frame; alternating current motor: MSHA totally enclosed, explosion-proof, non-ventilated cooling, and foot-mounted.

Pump

Main hydraulic system, pressure

compensated piston pump directly splined

to pump motor at 20 687 kPa (3,000 psi) and monitored by a glycerin-filled main system $\,$

pressure gauge.

Reservoir 257.408 L (68 gal) capacity reservoir

equipped with breather and removable

suction strainer.

Valve Bank Five-section parallel type equipped with glycerin-filled pressure-monitoring gauge

for the following functions:

■ Eject/Retract

Vertical Articulation (Terrain Compensation)

■ Battery Lift (Changer)

Battery LockSteering

Battery Float Two position-3-way valve.

Steering Cylinder Two (2) double-acting cyl

Two (2) double-acting cylinders with 63.5 mm (2.5 in) forged rods. Equipped with integrated shock-absorption relief system.

Battery Changer Cylinder Two (2) double-acting cylinders with

63.5 mm (2.5 in) forged rods and internal load checks.

Drive Train

Two proprietary design, double-reduction parallel primary reducers equipped with integral multiple wet disc brakes and axle shaft, mounted to a proprietary design planetary wheel end.

Electric Drive Train

- Variable-frequency traction drive
- 56 kW (75 hp) AC inductance traction motor
- 36 kW (48 hp) inverter duty AC inductance pump motor
- Operator interface diagnostic and information display
- Control system with operator interface accelerator and operator interface control handle
- Lead acid battery DC power source

Brakes

Diakes	
Service	Two (2) hydraulically actuated, multiple wet disc brakes
Automatic Brake	Spring-applied, hydraulic-released braking system controlled by electrical/ hydraulic solenoid and equipped with totally enclosed multiple wet disc brake in each drive unit, manual hand pump brake release, and glycerin-filled pressure monitoring gauge.

Frame

Heavy-duty, with bends utilized where applicable to reduce the number of indeterminate stresses introduced by welding.

Center Section

Heavy-duty, dual-articulation joint, welded steel construction with steel pivot pins, complete with horizontal self-aligning pivot thrust bearings on the primary articulation and ball bearing on secondary articulation with an axial load rating of 261 269 kg (576,000 lb).

Battery Changer

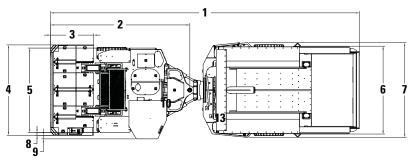
Ground Level Battery Changer System. The FH120 is equipped with an Attach/Detach tilt-style battery change system. No battery stands are required.

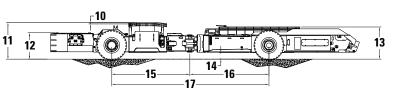
Operator's Compartment

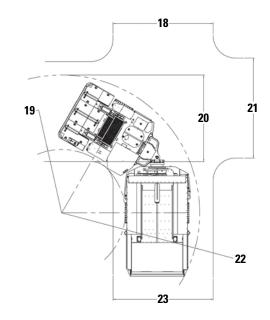
Features

- Full height back and head protection
- Side egress, access
- Heavy-duty, adjustable, ergonomically designed operator's seat
- Ergonomically designed control stick, for one-hand control of pump motor, park brake, travel direction, traction assist, stop/shutdown and headlight controls
- Right-foot-operated accelerator switch pedal
- Dual panic tape switches that de-energize electrical system and apply automatic brake
- Warning gong
- Left-hand mechanical steering handle
- Right-hand false bottom ejection/retraction handle
- Right-hand vertical articulation handle (terrain compensation)
- Right-hand battery changer handle
- Right-hand battery lock/unlock handle
- Right-hand battery float handle (independently located separate from valve bank)
- Left-foot brake pedal
- Easily visible glycerin-filled gauges
- Manual breaker lever reset

FH120 Face Hauler







Dimensions (All dimensions are approximate.)

1	11 884 mm	39 ft 0 in
2	5357 mm	17 ft 7 in
3	1658 mm	5 ft 5 in
4	3480 mm	11 ft 5 in
5	3254 mm	10 ft 8 in
6	3381 mm	11 ft 1 in
7	3650 mm	12 ft 0 in
8	104 mm	4 in
9	136 mm	5 in
10	51 mm	2 in
11	1406 mm	4 ft 7 in
12	1015 mm	3 ft 4 in

13	1237 mm	4 ft 1 in
14	253 mm	10 in
15	3004 mm	9 ft 10 in
16	3048 mm	10 ft 0 in
17	6050 mm	19 ft 10 in
18	5486 mm	18 ft 0 in
19	3477 mm	11 ft 5 in
20	4748 mm	15 ft 7 in
21	5486 mm	18 ft 0 in
22	7563 mm	24 ft 10 in
23	5482 mm	18 ft 0 in

FH120 Face Hauler

For more complete information on Cat® products, dealer services, and industry solutions, visit us on the web at www.cat.com

© 2013 Caterpillar Inc. All Rights Reserved Printed in U.S.A.

Materials and specifications are subject to change without notice. Featured machines in photos may include additional equipment. See your Cat dealer for available options.

CAT, CATERPILLAR, SAFETY.CAT.COM, their respective logos, "Caterpillar Yellow" and the "Power Edge" trade dress, as well as corporate and product identity used herein, are trademarks of Caterpillar and may not be used without permission.

AEHQ6466-01 (09-13) Replaces AEHQ6466

