# **MD5150C**







#### **Specifications**

 Hole Diameter Range
 101.6 mm-152.4 mm
 4.0 in-6.0 in

 Hole Depth Maximum
 31 m
 102.5 ft

 Engine – Cat® C11
 287 kW (385 hp) @ 1,800 rpm

 Compressor
 15.1 m³/min
 534 cfm

 Rock Drill HPR5128
 28 kW
 38 hp

#### **MD5150C Features:**

#### **New Carousel Rod Changer**

Enjoy increased productivity with our new carousel rod changer that dramatically reduces your rod change time.

#### **Rock Drill**

Lower your ownership cost with Cat Rock Drills. They are simple enough to be owner serviced yet renowned for their strength and long life in hard rock drilling.

#### **Power Group**

Fast cycle times are achieved through top of class air capacity, horsepower, and a multitude of time-saving systems for maximum efficiency.

#### **Solid Structures**

Designed for long life, the MD5150C withstands your harsh drilling conditions thanks to its' heavy-duty mainframe and undercarriage.

#### **Operator Safety and Comfort**

Our fully equipped and quiet cabs keep your operators comfortable, productive and safe.

#### **Serviceability and Customer Support**

Easy maintenance and a long life cycle is yours with high quality Cat Drills and reliable customer support.

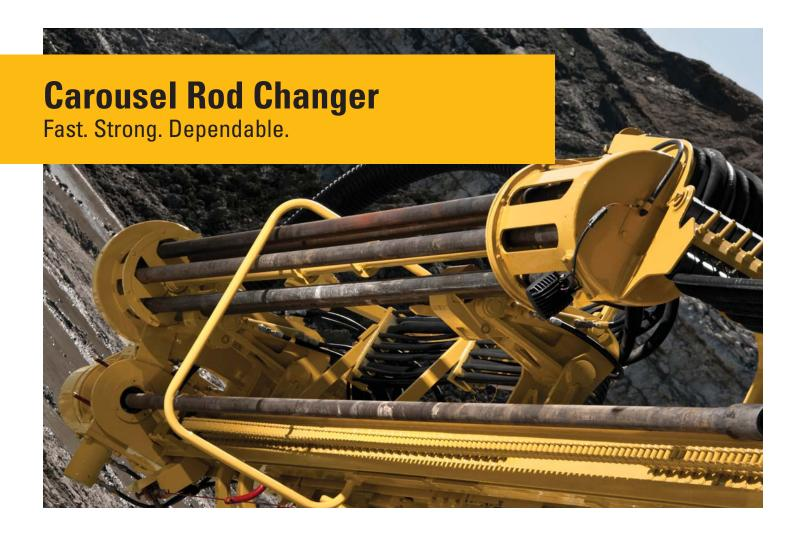
#### **Contents**

Carousel Rod Changer	4
Rock Drills	6
Power Group	8
Cab Safety	10
Cab Comforts	11
Solid Structures	12
Dust Collection	14
Technology	15
Drill More. Service Less	16
Safety	18
Sustainability	20
Specifications	21
Pattern Coverage	25
Standard Equipment	26
Ontional Equipment	27





Maximum productivity is the advantage with the Cat MD5150C Track Drill. Fast cycle times and a low operating cost are achieved through our customer-inspired designs such as top of class power, air, fast set-ups and a reliable rock drill. Equipment life cycle is long thanks to our durable Cat components and maintenance friendly designs.



#### **Fast and Electronics-free for Maximum Uptime**

Cat Carousel Rod Changers are a reliable mechanical design with no sensitive electronic sensors that cause excessive downtime.

One of the largest contributors to downtime on a track drill is electronics failures on carousel rod changers. This frequently occurs because electronics system sensors are vulnerable to dust, vibration and movement. Conversely, Cat Track Drills' carousel rod-handling system is 100 percent electronics-free. Everything is mechanical for maximum uptime and easier troubleshooting.

#### **Additional Features**

- · Six rod carousel
- Drill steel diameters 51 mm, 60 mm and 68 mm
- Drill steel lengths 3.66 m or 4.27 m (12 or 14 ft) with a 6.1 m (20 ft) starter rod
- Deep multi-pass hole depth to 31.1 m (102 ft)
- Unique gate design always keeps a rod in position; ready to load
- Multiple functions are run simultaneously to save process time
- · Heavy-duty, dual rod grippers assist with rod changes and are sized to last
- Precise positioning function indexes and locks
- Corrosion resistant pivot points eliminate manual lubrication





#### Sturdy Boom and Feed Support the Carousel Rod Changer

- The 2.7 m (9 ft) boom extends an additional 0.9 m (3 ft) for larger pattern coverage with fewer set ups
- The boom swing capability is 26° L to 37° R for wide pattern coverage
- Heavy-duty boom is constructed of thick square tubing with steel plate reinforcements in key areas to add strength
- Feed table is 2.7 m (9 ft) with a 0.9 m (3 ft) extension. It resists torsion and thrust loads due to high strength steel channels with diagonal internal bracing.
- A new, patented, hose tensioning method keeps hoses on the drum, sheaves are used to prolong long hose life and a feed chain autotensioner feature reduces adjustment time
- Feed wear pads are replaceable with patent pending adjusters
- Planetary gearbox feed drive is capable of 4354 kg (9,600 lb) feed force and 36.9 mpm (121 fpm) speed
- LED lighting on the feed illuminates the carousel and hole site for around the clock drilling



HPR5128 hydraulic powered percussion rock drill rated at 28 kW (37.5 hp) output energy with dual hydraulic variable rotation motors producing up to 2033 N·m (1,500 lbf-ft) torque

#### **New Automated Rock Drill Lube System**

Peak performance is sustained when your rock drill is kept lubricated, cool, and automatically maintained with our new Auto Rock Drill Lube System. Operators no longer have to stop drilling to manually grease the rock drill every two hours.

- Saves more than forty hours a year over manual greasing
- Components reach full life expectancy at proper lube intervals
- Grease reservoir stores supply for up to five 8-10 hour shifts
- A timer board cycles the grease pump throughout the day eliminating maintenance time
- High and low pressure conditions are continually monitored through the display screen

#### **Reliable Performer**

Low cost of ownership and reliability are yours with renowned Cat Rock Drills. Building on a legacy of simplistic power, these drills have long life expectancy and are field serviceable. This combination of robust design and easy maintenance means more hours of reliable, low-cost operation. For added efficiency, the pistons are matched to the cross section of the rod so the wave form is properly matched for maximum energy transfer.

#### **Durable Design**

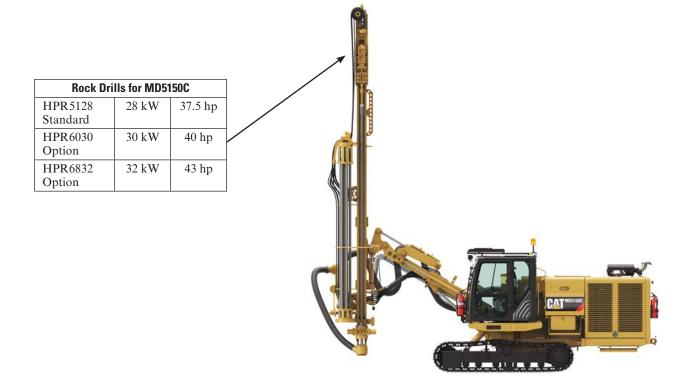
A simple design coupled with high strength materials yields exceptional durability.

- Having only half of the components of competitive models, there are fewer internal parts to wear.
- There are four major housings bolted together with high strength flanges eliminating troublesome long tie rods.
- Long life alloy bushings
- Fast response accumulators provide a smooth and efficient hydraulic oscillation
- Long leakage paths of the oscillator bearings yield high volumetric efficiency

#### **Owner Serviceable**

Cat Rock Drills are so simple that owner serviceability is a viable alternative and cost savings.

- Other models require downtime for round trip transportation to a clean room environment
- Only their OEM service technicians can perform the maintenance and repairs
- All maintenance and rebuilds can be done in your shop and some maintenance can even be done with the rock drill still mounted to the feed.
- Accumulator assemblies may be replaced in the field
- Troubleshooting is easy since there are half the components of other drills



# More Power. Big Air.

The MD5150C power group delivers fast cycle times and maximum efficiency due to the combination of large air capacity, engine horsepower and an over sized cooler to keep all systems operating at optimal temperatures.

#### **Engine**

MD5150C powers through hard rock with its' Cat C11 engine at 287 kW (385 hp) @ 1,800 rpm. The six (6) cylinder engine is electronically controlled, turbocharged, and water-cooled. Fuel conservation, resulting in lower operating cost, is achieved with three speed engine throttle control.

#### **Additional Engine Features**

- Engine throttle range 800 rpm, 1,500 rpm and 1,800 rpm
- Altitude before derating 2286 m (7,500 ft)
- Cat dual air filter elements
- Fuel tank 618 liter (163.3 gal)
- Top-fill oil receiver
- Starter is on right hand side
- Pumps are driven off of the cam tops




#### Compressor

MD5150C has the high capacity air compressor, allowing for maximum flushing power.

- High pressure rating 15.1 m³/min (534 cfm) @ 9.6 bar (140 psi) gauge
- Reliable rotary screw-type compressor
- Directly driven gear ratio
- Air filters are common to the engine





#### Cooler

Highly efficient, the new oversized design and ATAAC side by side arrangement ensures all systems are properly and efficiently cooled.

- 52° C (125° F) ambient temperature
- Proportional controlled fan
- Easy troubleshooting and cleaning of the coils
- Recirculation of hot air is limited by baffles

# **Cab Safety**

Loaded.

#### **Keeping Operators Safe**

MD5150C offers a cab with superior safety features from the numerous shutdown methods and a ROPS/FOPS certified cab to responsive controls that minimize fatigue. The cab front window allows for egress, providing a second exit in case of emergency. Because, at the end of the day we all want to go home safely.

#### **Loaded with Safety Features**

- High visibility with 3.8 m<sup>2</sup> (41.76 ft<sup>2</sup>) tinted safety glass windows
- Slim structure members minimize visual obscurity
- Skylight provides excellent visibility of the drill string and has sliding sunshade
- Mirrors and high-resolution cameras assist in moving the machine
- High resolution monitor for Smart Drill Monitoring System
- Operational lock-out lever in cab seat prevents engine start
- Tram control by lever and foot pedal
- To limit slippage, easy-grip pedals and footrest are rubber covered
- · Heavy duty handles
- Large monitor with integrated rearview camera display
- Fire extinguisher mounting brackets
- Three speed window wipers

#### **Safety Through Controls**

- Dual joystick controls are ergonomic and seat-mounted
- For heightened precision, the position and shape of the CANbus joysticks match the operator's natural expectations
- Thread lube system is operated with a foot switch







# **Cab Comforts**

Plentiful.

#### Cab

Throughout your shifts, the Cat 349E cab is a quiet and comfortable work environment for relaxed drill operation. It's pressurized to reduce dust and it's isolator mounted to minimize vibration.

#### **Features**

- Climate control system maintains a consistent temperature
- Air is filtered to the operator
- Windows have defrost/defog air
- Windows open for fresh air and communication with others
- Operators seat is adjustable six ways
- Armrests, controls and switches are ergonomic
- Easy access to cab air filter and fuse box
- AM/FM Radio IPOD/MP3 player ready
- Communications radio ready
- Easy to clean finishes
- Deep storage space and two cup holders
- Two auxiliary power outlets 12V

#### **Smart Drill Monitoring System**

Developed to assist novice drillers, the smart drill system increases your overall drill production in difficult drilling conditions. It monitors main hydraulic systems and automatically adjusts to pre-programmed parameters. It incorporates anti-jam, anti-plunge, and anti-plung and increases overall life of drill string.

You can expect a long life due to the structural integrity of our frames and the robust Cat 315C undercarriage. Despite the unyielding demands of drilling and navigating rough terrain, our structures are continually proven reliable. The frame supports the upper machine weight plus the added hammer pressure of percussive drilling, yet the MD5150C remains extremely maneuverable thanks to its low center of gravity, high ground clearance, and independent track oscillation.

#### **Frame**

You can rely on a maintenance free and long lasting base for your drill because each frame is designed and thoroughly inspected in-house. All weld inspections are certified to CWI or CAWI standards.

- High quality steel
- Welds are magnetic particle inspected
- · Vibratory stress tested
- · Designed to our best-built standards

#### **Undercarriage**

Get there faster on a Cat 315C Undercarriage. You can quickly and precisely position the MD5150C at drill patterns thanks to the agility of independent track oscillation. Further, the best-built design and high ground clearance allow you to confidently tram rough terrain between benches.

#### • Highly Maneuverable

- Dual tram speed 4.0 km/h or 1.6 km/h (2.5 mph or 1.0 mph)
- Gradeability 35°
- Ground clearance 406 mm (16 in)
- Wide triple grousers 380 mm (15 in)
- Oscillation ±11°; hydraulic cylinder controlled

#### • Durable

- Robust strut design is resistant to failures
- Easy installation and removal of shoes
- Rebuildable





# **Solid Structures**

Get long-lasting reliability and performance.



#### • Cat Grease Lubricated Track (GLT)

- Each track joint is sealed to retain the grease between the pin and bushing
- Improves internal wear life by over 25% than sealed track
- Track noise is reduced because there is no metal to metal contact between the pin and bushing
- The grease lubricant prevents frozen or seized track joints
- Overall system wear life is enhanced due to sprocket wear improvements



Powered to clean holes up to 152.4 mm (6.0 in), the MD5150C dry dust collection system is efficient, quiet and it consumes less power than traditional dust collectors. The heavy-duty system effectively manages rock fragments and dust yet is also easy to clean and service.

#### **Features**

- High capacity working pressure is 7 bar (100 psi)
- Suction rating is 0.70 m³/sec (1,480 ft³/min)
- The suction fan design limits the power requirement to correspond the application
- Easy top access to filters and air valves
- The sealed pick up pot prevents cuttings from escaping above the hole
- Vacuum generated air flow carries the materials
- Pivoting separator is feed mounted and separates cuttings from dust
- Abrasive resistant dust hose is 152.4 mm (6 in)
- Filtration area is 16 m² (172 ft²) and separates the solid particles from the clean air
- Timed cleaning is continual through reverse-pulses of air

# **Technology**

That makes life easier.

To assist you in your operations and equipment management, we provide numerous technology products that aid in utilization, tracking, planning as well as equipment maintenance and performance monitoring.

#### Product Link™

Reduce your owning and operating costs by maximizing your utilization. Product Link achieves this through remote fleet monitoring, asset tracking, maintenance management which are reported via satellite and cellular networks. This system allows you to monitor daily fuel usage, route fuel trucks for maximum efficiency and track equipment utilization day by day, hour by hour.

#### **Cat Monitoring System**

The MD5150C is equipped with the Cat Monitoring System (Cat MS) which keeps watch over the health of your engine. It monitors critical engine system functions and will derate the engine to protect itself from damage if needed. When critical conditions arise, the Cat MS monitor displays warning lights and sound audible alarms.

#### **Automatic Lubrication Systems**

Peak performance is sustained when your components are kept lubricated, cool, and automatically maintained with our new Automatic Lube Systems. A tremendous time saver for you, the MD5150C is equipped with two systems that keep the undercarriage, boom, feed, and rock drill greased at ideal intervals.

#### **Smart Drill Monitoring System**

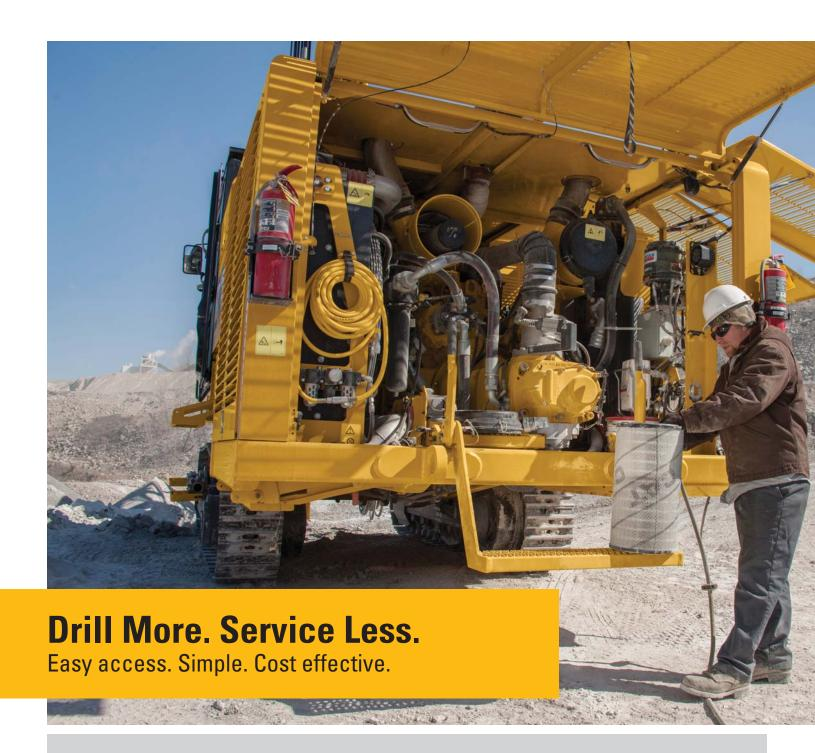
Developed to assist novice drillers, the smart drill system increases your overall drill production when drilling in difficult conditions. It monitors main hydraulic systems and automatically adjusts to pre-programmed parameters. It incorporates anti-jam, anti-plunge, and anti-plug and increases overall life of drill string.

#### **Electrical System – Cat (ET) Electronic Technician**

For easy troubleshooting of the entire machine, the Cat MD5150C Track Drill includes the Cat ET System this is familiar to and favored by service technicians around the world.







#### **Supported by World-class Cat Dealer Network**

From helping you choose the right machine to keeping your equipment up and running, your Cat dealer provides the best in sales and service.

- Preventive maintenance programs are available to maximize your return on investment, achieve full equipment life cycle, and managing costs
- Guaranteed maintenance contracts help you forecast your businesses needs and strategically plan for service and parts expenses
- Best-in-class parts availability because Cat dealers understand the value of your uptime
- Operator training to help boost your productivity
- Genuine Cat Remanufactured parts are available



With the maintenance friendly designs, your service access is safe and efficient. Servicing a Cat Track Drill is very straightforward thanks to well-organized electrical/hydraulic arrangements and logically located components which contribute to its valued simplicity and ease of maintenance. Systems are designed for durability and easy maintenance so your equipment life cycle is long, operating costs are lower and Cat drills maintain a high resale value.

#### **Features**

- Cat ET Software is used to troubleshoot the equipment
- Enclosure has gull-wing doors lifted with gas springs
- Interior and exterior LED lighting throughout the drill and under the canopy
- The canopy can be completely removed via four pinning points and lifting lugs
- Electric pump for filling hydraulic tank
- Grease reservoir is easily accessible for changing coupling grease
- Pumps and valves are conveniently arranged for service
- Service areas are designed with three points of contact for safe access
- Hose routings include bulkhead clamps to allow for shorter hose runs and easier replacements

#### **Walk-in Service Station**

To further assist you with troubleshooting and maintenance, the MD5150C has a unique walk-in service station inside of the drill enclosure. The water tank swings out allowing covered access to major service points for the engine, compressor, air conditioning, valves for the boom and water injection systems and more. A boom-mounted camera constantly monitors the front of the drill so you have constant visibility when working inside the service center.







### **Operator Training for Safety**

- High quality materials and trainers for operation, maintenance, and service
- Classroom style training available
- Hands-on training with your local Cat dealer



CAT MD5150c

Loaded with numerous safety features, the Cat Track Drills are designed to provide a safe working environment for operators as well as maintenance and service technicians.

#### **MD5150C Track Drill Safety Features**

- Non-slip, heavy duty steps and handles are strategically placed
- Three points of contact at all steps
- Quick and easy access to service points
- Four external safety shutdowns at ground level
- · Reversing camera
- Mirrors and high-resolution cameras to assist in safely moving the machine
- LED lighting inside and out, on the feed and in all service compartments
- Flashing motion beacon and alarm
- · Slideout battery tray for easy change out
- Fire extinguisher mounting bracket

#### **Walk-in Service Station Safety Features**

- Tramming is locked out
- · Covered access to major service points

#### **Cab Safety Features**

- ROPS/FOPS cab
- High visibility with 3.8 m<sup>2</sup> (41.76 ft<sup>2</sup>) of tinted safety glass
- Slim structure members minimize visual obscurity
- Skylight allows viewing the top of the feed and has a sliding sunshade
- Mirrors and high-resolution cameras assist in safely moving the machine
- High resolution monitor for Smart Drill Monitoring System
- Operational lock-out lever in cab seat prevents engine start and operation
- Ground level shutdowns
- Tram control by lever or foot pedal
- · Easy-grip pedals and footrest are rubber covered
- · Heavy duty handles
- Three speed window wipers
- Fire extinguisher mounting bracket

# Sustainability

For generations to come.



To increase efficiency and productivity for you, Cat Drill designs leverage technology and innovations that help to minimize the environmental impact of mining. We strive to provide products, services and solutions that use our natural resources wisely.



- Fuel economy is achieved with three speed throttle control
- Product Link for optimum fleet management
- Smart Drill Monitor automatically adjusts power to the rock condition requirements
- Auto lube systems are clean and efficient
- Remanufactured components are available
- Major components can be rebuilt





General Data		
Hole Diameter Range	101.6 mm- 152.4 mm	4.0 in- 6.0 in
Hole Depth Maximum	31 m	102.5 ft
Engine – Cat C11 Tier 3	287 kW (385 @ 1,800 rpm	hp)
Compressor	15.1 m³/min	534 cfm
Rock Drill HPR5128	28 kW	38 hp

Dimensional Specifications and Weights			
Operating Length	7.62 m	25 ft	
Tramming Length	10.62 m	34 ft 10 in	
Shipping Length	11.45 m	37 ft 7 in	
Shipping Width	2.59 m	8 ft 6 in	
Shipping Height	3.51 m	11 ft 6 in	
Shipping Weight (base machine)	21 772 kg	48,000 lb	

Undercarriage		
Wide Triple Grouser Pads	380 mm	15 in
Gradeability	35°	
Ground Clearance	406 mm	16 in
Ground Pressure	0.91 bar	13.2 psi
Track Gauge	2032 mm	80 in
Tram Speed (2 speed)	1.61/ 4.02 km/h	1.0/ 2.5 mph
Track Oscillation	±11°	

- Hydraulic motor-driven track assemblies with towing disconnects
- Cat 315C
- Spring applied disc brakes
- Triple rock grousers

Power Train		
Cat C11 Tier 3 Diesel @ 1,800 rpm	287 kW	385 hp
Ambient Temperature Capability	52° C	125° F
Altitude Before Derating	2286 m	7,500 ft
Fuel Tank	618 L	163.3 gal

- Six (6) cylinder, electronically controlled, water-cooled, turbocharged and air-to-air after-cooled
- Three position engine rpm throttle 800 rpm, 1,500 rpm and 1,800 rpm
- Cat dual air filter elements

Coole	Pac	kage			
				 ٠.	

@ 2,000 rpm	654 m³/min	23,100 cfm
Fan Assembly	1067 mm	42 in

- AKG four vertical sections; compressor, engine, hydraulic and air after cooler
- Sized for ambient capability of 52° C (125° F)
- Hydraulic fan drive with temperature compensated speed control

#### **Hydraulic System**

- Pressure compensated axial piston pumps running at 2,340 rpm
- Cooling fan with axial piston variable control pump
- Dust collector gear pump
- Convenient hydraulic test ports installed
- Full flow 5 micron filtration
- Electric fill pump
- 416 L (110 gal)
- Full flow cooling
- Sight gauge with electronic safety shutdown on low level

#### **Air Compressor**

Engine Direct Driven	252 L/sec @	534 cfm @
	9.6 bar	140 psi

- Screw-type compressor
- Direct drive 1.25 gear ratio running at 2,250 rpm
- Dual filter elements

#### **Shutdown Features**

- Low engine oil pressure
- High engine water temperature
- High compressor discharge temperature
- Low hydraulic oil level
- Emergency stop (4 locations)

#### Instrumentation

- Tachometer
- Fuel gauge
- Water temperature
- Engine hour meter
- Drill hour meter
- Drill mode meter
- Tram mode meter
- Oil pressure
- Fuel consumption
- Compressor temp
- Voltage
- Drill rotation pressure
- Drill hammer pressure
- Drill feed pressure
- Blow air pressure

#### **Dust Collecting System**

Filter Area	16 m <sup>2</sup>	172 ft <sup>2</sup>
Abrasive Resistant Suction Hose	152.4 mm	6 in
Top Change Filter Elements	Quantity 4	

Top Change Filter Elements

- Dust collector sized to clean holes up to 152 mm (6 in) in diameter
- Hydraulic motor powered, dry dust collecting system
- Programmable pneumatic filter purge system
- Reverse pulse filter cleaning system
- Feed-mounted dual axis precleaner
- Hydraulically operated and positional dust pickup pot

#### Cab **Total Glass** 4.66 m<sup>2</sup>

- Cat 349E cab
- ROPS/FOPS certified
- Digital engine and drill readout system
- CANbus joysticks in both armrests
- · Tinted sliding windows
- · Reversing camera
- Heater/AC pressurizer and coils mounted in cab
- Front washer and wiper
- AM/FM radio
- CB Radio (optional)
- 110V AC outlet
- · Six way adjustable seat; forward/back, up/down and reclining
- · Emergency egress
- Foot pedal and handle tram controls
- Auto thread greaser at right foot
- Console pocket for drill log, from camera screen, lunch box, drink holder and miscellaneous storage
- · Coat hook
- Driller lunch box/cooler storage behind seat

#### **Controls in Cab**

- · Key switch
- · Safety switch
- Two armrest joystick controls (both with dual axis and left with six buttons and right with seven buttons)

Left joystick Right joystick Tram/setup mode Tram/setup mode 1st Drill functions 1st Drill functions 2nd Drill functions 2nd Drill functions 3rd Drill functions 3rd Drill functions

- · Remote feed force control knob
- Remote water output flow control knob
- · Seven dedicated switches
  - High idle
  - Drill/tram
  - Dust collector
  - Smart drill
  - Seven LED drill lights (three selections)
  - Wiper (three selections)
  - Washer
  - Warm oil

#### **Smart Drill Drilling System**

- Operator-selected, smooth, electrical control system for all drilling functions
- Monitors main hydraulic system (hammer, feed, air and rotation pressure) and automatically adjusts to pre-programmed parameters
- · Minimizes overfeeding
- Anti-plug
- Anti-plunge
- Anti-jam

50.16 ft<sup>2</sup>

Boom System		
Boom Length	2.7 m	9 ft
Boom Extension (inner boom extension)	0.91 m	3 ft
Boom Swing	26° L to 37	° R
Boom Lift Above Horizontal	50°	
Boom Dump Below Horizontal	29°	
Extendible Offset Feed Table	0.91 m	3 ft
Feed Swing	36° L to 37	° R

Feed System			
High Strength Steel Channels (2)	177.8 mm	7 in	
Pitch Roller Chain and Sprockets	38.1 mm	1.5 in	

- Drill mounting slide
- · Replaceable wear pads with adjusters
- Automatic hydraulic feed chain tensioner
- Planetary gearbox feed drive capable of 42 703 N (9,600 lb) feed force and 36.9 m/min (121 fpm) speed
- · Headache rack for tram and transport
- · Highly visible hose reel

Carousel Rod Changer System			
Rod Length	3.66 m or 4.27 m	12 ft or 14 ft	
Rod Diameters	51 mm, 60	mm and 68 mm	
Starter Rod	6.1 m	20 ft	
Single Pass Depth	5.63 m	18.5 ft	
Multi-pass Depth	31.1 m	102 ft	

- Patent pending breakout system
- · Anti-corrosion/self lubricating coatings on pins
- Traveling and locking centralizer
- Hose tensioners
- · Manual and digital dual axis angle indicator
- Dual heavy duty gripper arms
- LED flood light
- Air/grease coupling lubrication system

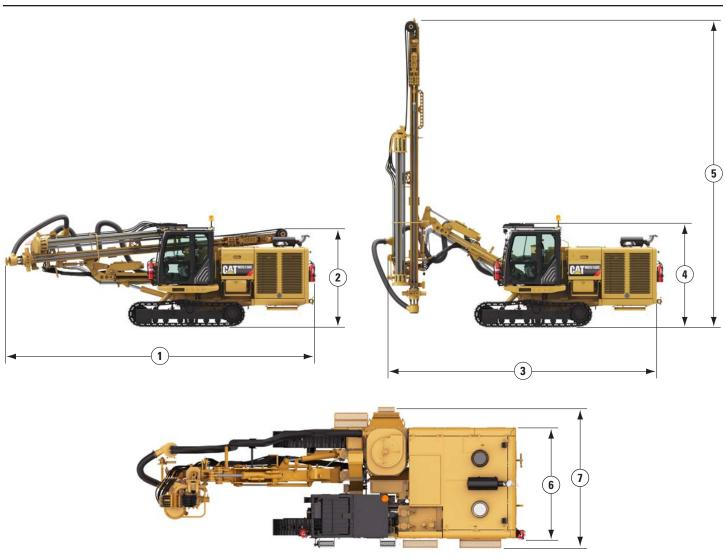
Rock Drill			
HPR5128 Output Energy	28 kW	37.5 hp	
Dual Hydraulic Variable Rotation Motors Producing	Up to 2033 N·m torque	Up to 1,500 lbf-ft torque	
Weight	408.2 kg	900 lb	
Rod Diameter Choices	51 mm, 60 mm or 68 mm		
Blow Rate	2500-2700 bpm		
Percussion Pressure	Up to 200 bar	Up to 2,900 psi	
Optional HPR6030 Rock Drill			
Output Energy	30 kW	40 hp	
Dual Hydraulic Variable Rotation Motors Producing	2033 N·m	1,500 lbf-ft	
Weight	397 kg	877 lb	
Rod Diameter Choices	51 mm, 60 mm or 68 mm		
Percussion Pressure	Up to 200 bar	Up to 2,900 psi	
Blow Rate	2500-2700 bpm		
Optional HPR6832 Rock Drill			
Output Energy	32 kW	43 hp	
Dual Hydraulic Variable Rotation Motors Producing	2033 N·m	1,500 lbf-ft	
Weight	408 kg	900 lb	
Rod Diameter Choices	51 mm, 60 mm or 68 mm		
Percussion Pressure	Up to 200 bar	Up to 2,900 psi	
Blow Rate	2500-2700 bpm		

#### Safety

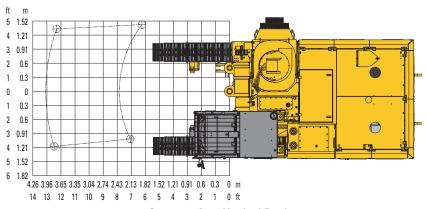
- Feed swipe rope engine shut off
- Four large top opening access doors assisted with gas springs
- Two fixed interior LED lights and one magnetic movable LED light
- Two exterior rear facing LED lights
- Four LED lights on front of the cab facing forward and one on top of the feed facing down to hole
- Five, three point access areas
- Flashing motion beacon and motion alarm
- Four safety switches
- Rearview camera mounted on rear access door
- Heavy duty steps and handles are strategically placed and non-slip
- Three points of contact at all steps
- Four external safety shutdowns at ground level
- Tram interlock switch at service access area
- Mirrors and high-resolution cameras are standard to assist in safely moving the machine
- Slide out battery tray for easy change out

### **Dimensions**

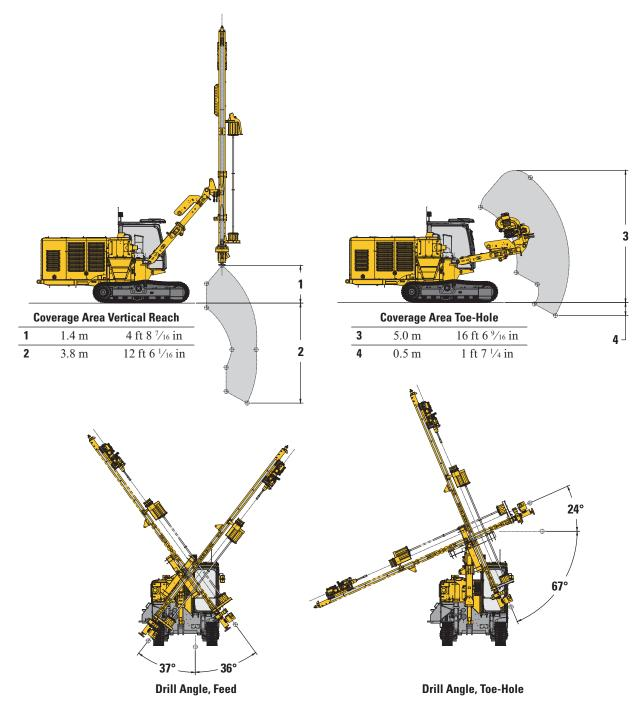
All dimensions are approximate.



1 Length in Tram Position	10.8 m	35 ft 2 in
2 Height in Tram Position	3.4 m	11 ft 2.5 in
3 Length in Drilling Position	8.1 m	26 ft 5.47 in
4 Height to Top of Cab	3.2 m	10 ft 7.33 in
5 Height to Top of Feed	9.2 m	30 ft 3.14 in
<b>6</b> Width for Shipping (less dust hood)	2.6 m	8 ft 6.55 in
7 Overall Width	3.3 m	10 ft 9.29 in



**Coverage Area Vertical Feed** 



### **MD5150C Standard Equipment**

#### **Standard Equipment**

Standard equipment may vary. Consult your Cat dealer for details.

#### TRACK UNDERCARRIAGE

- Cat 315C lower arrangement
- Hydraulic motor-driven track assemblies with towing disconnects
- 380 mm (15 in) wide grousers
- ±11° hydraulic cylinder controlled track oscillation
- Hydraulic released spring applied disc brakes and triple rock grousers
- Dual tramming speed 1.6/4.0 km/h (1.0/2.5 mph)

#### **POWER**

- Cat C11, six (6) cylinder, electronically controlled, water-cooled, turbocharged and air-to-air after-cooled diesel engine rated at 287 kW (385 hp) at 1,800 rpm
- Three speed throttle control for fuel conservation

#### **HYDRAULIC SYSTEM**

- Two main 105 cc (6.4 in³) pressure compensated axial piston main pumps
  - One dedicated cooling 38 cc (2.3 in³) fan pump pressure compensated axial piston piggy-back mounted off the left main pump
  - One dedicated dust collector 21 cc (1.3 in³) gear pump piggy-back mounted off the right main pump

#### **COMPRESSOR**

• Engine direct driven 252 L/sec @ 9.6 bar (534 cfm @ 140 psi) screw-type compressor

#### **BOOM SYSTEM**

- 2.7 m (9 ft) extension boom with 0.91 m (3 ft) inner boom extension
- The boom swing capability is 26° L to 37° R
- The boom is mounted on a 0.91m (3 ft) extendible offset feed table

#### **FEED SYSTEM**

- Model HUFH20 hydraulic motor-driven steel channel chain feed weldment complete with the power centralizer, manual and electronic angle inclinator, unique hose sheaves and patented feed chain tensioner
- Equipped with replaceable wearpads
- The HUFH20 feed will change a 6.10 m (20 ft) starter drill steel inside the centralizer

#### **ROCK DRILL**

• Model HPR5128 hydraulic powered percussion drill rated at 28 kW (37.5 hp) output energy with dual hydraulic variable rotation motors producing 1898 N⋅m (1,400 lbf-ft) torque

#### CAB

- Cat 349E cab complete with heater, air conditioner, wiper, four (4) drilling lights and all necessary drilling controls
- · ROPS/FOPS certified
- · AM/FM stereo
- · Receptacle for auxiliary charger
- Comfortable six way adjustable operator's seat
- · Tinted, sliding windows

#### **ROD CHANGER**

- Carousel for  $6 \times 4.2$  m (14 ft) steel
- Hydraulic centralizer
- Unique mechanical drive and locking system for rod indexing
- Patented hose tensioner
- Patented wearpad adjustment
- Patented anti-corrosion, self-lubricating pivot points
- Changeable rod gripper inserts and rod retainers
- LED light
- Dual HD rod grippers

#### **CONTROLS**

- The tram, drill setup, feed, rotation, rod changer and blowing air controls are mounted in the cab
- Manual tram, drill setup, feed, rotation and rod changer controls are located at easy to access service positions

#### **DUST COLLECTING SYSTEM**

- Hydraulic motor powered, dry dust collecting system with four top service filters
- Programmable pneumatic filter purge system
- Dual axis patented precleaner mounting
- Hydraulic operated pick up pot
- 152 mm (6 in) abrasive resistant suction hose

#### **OTHER STANDARD FEATURES**

- Foot pedal coupling greaser operated from cab, collaring and Smart-drill drilling modes
- Engine enclosure with four large top opening access doors assisted with gas springs, two fixed interior LED lights and one magnetic movable LED light, two exterior rear-facing LED lights
- Rearview camera mounted on rear access door
- Four pinning points and lifting lugs for quick easy removal of canopy
- Electric hydraulic fill pump
- Five, three point access areas
- Flashing motion beacon and motion alarm
- Four safety switches
- Slideout battery tray
- Cat Electronics
- Auto Lube System
- Toe hole and horizontal drilling capabilities

## **MD5150C Optional Equipment**

### **Optional Equipment**

Optional equipment may vary. Consult your Cat dealer for details.

- 303 L (80 gal) detergent system
- Rod changer conversion kit
- HPR6030 Rock Drill 30 kW (40.2 hp)
- HPR6832 Rock Drill 32 kW (43 hp)
- CB radio
- Auxiliary air connections
- Rod changer for 3.66 m (12 ft) steel
- Patented drill pipe breakout wrench

For more complete information on Cat products, dealer services, and industry solutions, visit us on the web at **www.cat.com** 

© 2016 Caterpillar All rights reserved

Materials and specifications are subject to change without notice. Featured machines in photos may include additional equipment. See your Cat dealer for available options.

CAT, CATERPILLAR, SAFETY.CAT.COM, their respective logos, "Caterpillar Yellow" and the "Power Edge" trade dress, as well as corporate and product identity used herein, are trademarks of Caterpillar and may not be used without permission.

AEHQ7222-02 (01-2016) Replaces AEHQ7222-01

