730C EJ Articulated Truck





Engine			Weights		
Engine Model – U.S. EPA Tier 2/EU Stage II	Cat® C13 A	.CERT™	Rated Payload	28 tonnes	31 tons
Gross Power – SAE J1995	280 kW	375 hp	Body Capacities		
Net Power – SAE J1349	274 kW	367 hp	Heaped SAE 2:1	16.9 m³	22.1 yd³
Net Power – ISO 14396	276 kW	370 hp			

730C EJ New Features

Cat C13 ACERT engine meeting U.S. Environmental Protection Agency (EPA) Tier 2/EU Stage II engine emission regulations.

Cat CX 31 transmission

Machine ground speed limiting function

Cat engine compression brake

Advanced Productivity Electronic Control

Strategy (APECS)

Automatic Traction Control (ATC)

Internal cab grab handles

Park brake switch guard

Improved storage

Color Multi-Purpose Display (CMPD)

External roof level work lights (optional)

Machine width position lamps

Motorized heated mirrors (optional)

Increased body capacity

New front and rear frames

Larger fuel tank

Machine Security System (MSS) ready

Contents

Engine	4
Transmission	6
Automatic Traction Control (ATC)	7
Suspension and Brakes	8
Operator Comfort	9
Ease of Operation	10
Ejector Body	12
Structures	14
Product Link™	15
Serviceability	16
Customer Support	17
Safety	18
Sustainability	19
Specifications	20
Standard Equipment	26
Ontional Equipment	27





True "on-the-go" Automatic Traction Control (ATC).

Strong, durable Cat C13 ACERT engine platform with U.S. EPA Tier 2/EU Stage II exhaust emission solution.

Advanced Productivity Electronics Control Strategy (APECS) delivers a smooth shifting transmission, improving acceleration with higher productivity.

EngineOptimized Performance, Proven Reliability





Engine Technology

The Cat C13 ACERT engine continues the evolutionary, incremental improvements that provide breakthrough engine technology built on systems and components developed by Caterpillar with proven reliability.

Fuel Delivery

Mechanically actuated Electronic Unit Injection (MEUITM-C) multiple injection fuel delivery involves a high degree of precision. Precisely shaping the combustion cycle lowers combustion chamber temperatures, generating fewer emissions and optimizing fuel combustion. This translates into more work output for your fuel cost.

Engine Compression Brake

The Cat C13 ACERT engine compression brake improves retarding response and increases retarding power.

Retarder Power

Increased power capability gives operators greater control on short, steep grades and minimizes the need to apply the service brakes, resulting in extended service brake life. It retains four modes of operation, with three stages of retardation, so operators can match the level of retarding to the grade resistance.



Transmission

Class Leading Transmission Technology

Electronic Transmission

The Cat CX31 six-speed forward one-speed reverse Electronic Clutch Pressure Controlled (ECPC) transmission featuring Advanced Productivity Electronic Control Strategy (APECS) delivers smooth shifting with strong acceleration and high productivity. The Cat C13 ACERT engine coupled with the CX31 transmission deliver increased forward and reverses rimpull. Featuring:

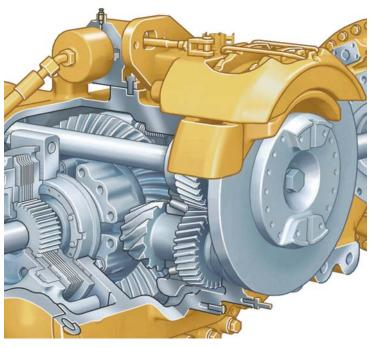
- A speed hold/limiting function allows the machine speed to be limited in one km/h or one mph steps to conform to site speed restrictions.
- Critical gearshifts maintain direct drive lock-up, and eliminate dropping into converter drive. This maintains ground speed during shifts on grades.
- The transmission automatically modifies shift points to best suit operating conditions.
- Retarding levels are automatically reduced on lesser grades in lower gears.

Torque Converter

A large diameter torque converter, configured for off highway applications, allows the engine power to be transmitted more efficiently to the lower power train.

Automatic Traction Control (ATC)

The Most Advanced Traction Control System



Automatic Traction Control (ATC)

Fully Automatic Traction Control (ATC), with Inter-Axle-Differential lock (IAD) and Cross-Axle-Differential locks (XAD) feature oil immersed clutches that require no operator input. Operation is seamless and smooth, eliminating wheel slip for maximum traction.

Sensors monitor the machine and wheel speeds, enabling instant response in low traction conditions.

Fully automatic, independent, IAD and XAD clutches are engaged on-the-go to optimize machine performance and control in all conditions. Clutches are automatically disengaged when ground conditions dictate, maximizing efficiency when steering or on uneven ground.

Clutches are engaged proportionally, from 0% to 100%, as ground conditions dictate.

ATC eliminates wheel spin in soft underfoot ground conditions or on slippery grades. It also reduces tire and driveline abuse caused by improper manual operation of the differential clutches.

The ATC allows 'true' 6×6 drive with proportionally open differentials for best power efficiency.

Suspension and Brakes

Performance and Comfort

Front Suspension

The three-point front suspension oscillates $\pm 6^{\circ}$ to provide a smooth ride, allowing the operator to travel at speed over rough terrain. It softens impact loads on structures and components using an oscillating A-frame with a lateral tie rod to control axle sideways movement. Large bore, low-pressure cylinders are purpose designed for tough applications and offer a soft, smooth ride.

Rear Suspension

The rear suspension features walking beam geometry with Caterpillar designed, long life, rear suspension mounts, which provide a reliable and stable ride for excellent load retention.

Mounting Points

Suspension mounting points are integrated into the axle housing, increasing reliability.

Service Brakes

Dual-circuit, all wheel braking system. Full power hydraulic system actuates self-cleaning caliper disc brakes with independent front and rear circuits and accumulators.

Parking Brake

Fitted to the center axle in an elevated position, spring applied and hydraulically released.









Ride Comfort

The three-point front suspension with its oscillating axle and low-pressure ride struts, combined with the center-mounted cab, offer unrivaled levels of ride comfort for the operator in all driving conditions.

The operator remains comfortable and productive throughout the day.

Spacious Two-Person Cab

The 730C EJ features a large two-person cab, offering comfortable working space for both the operator and passenger with large storage compartments. The 725C, 730C, 735B, 740B and 740B EJ articulated trucks use the same spacious cab design.

Air Suspension Seat

The air suspension seat enhances operator comfort with a cushioned upper high back, adjustable damping with three settings, ride zone indicator and adjustable lumbar settings. It is fully adjustable to provide the optimal driving position.

Passenger Seat


Full-size passenger seat features a fully padded seat with a backrest and a wide, retractable seat belt for a secure and comfortable ride. The passenger seat is positioned next to the operator seat, giving both the operator and passenger a clear view of the instrument panel, controls and the road.

Steering Column

A comfortable driving position is provided by a telescopic and tilt adjustable steering column.

Ease of Operation

Designed around the Operator



Ergonomic Layout

The controls and layout of the cab are designed to make operation as easy as your car. Quick, easy to read and simple to operate, the controls and gauges on the 730C EJ allow the operator to concentrate on production.



Dash

The integrated wrap-around dash puts all controls within easy reach of the operator. Featuring LED illuminated rocker switches for the dash dimmer, rear wash wiper, hazard warning, head lamp, work lamp, heated mirrors (optional), secondary steer, heated seat (optional), machine security system (optional), A/C and cigar lighter. The Color Multi-Purpose Display (CMPD) unit incorporates the messenger and rear camera display. The cab provides an automotive feel with the industrial strength you would expect from Caterpillar.

Color Multi-Purpose Display (CMPD)

The cab features a multi-screen display unit showing various levels of machine warning categories, performance and condition pages, including: Performance, Settings, Totals, Service, Machine Status, Operator, and Rearview Camera.

Warning Categories

The monitoring system provides four warning categories.

- The first warning category requires only operator awareness.
- The second warning category requires a change in machine operation or maintenance to the system.
- The third warning category requires an immediate change of the machine operation.
- The fourth category requires the operator to immediately stop the machine.
 The fourth category also requires the operator to immediately shut down the engine.


Viewing Area

The low sloping hood and placement of the cooling package behind the cab give the operator excellent all-around visibility. The large glass area and central operator position also provide excellent visibility.

Transmission and Hoist Levers

The transmission lever offers excellent comfort and control for transmission selection, hold and neutral lock.

The hoist lever provides easy, comfortable operation.





Ejector

The ejector body offers clean load ejection and the capability to work in areas with restricted overhead clearance and soft underfoot conditions.



Versatility

The 730C EJ shares the versatility of the Standard 730C Articulated Truck, operating in the same conditions but offering unique capabilities that stretch the operation envelope.

Spreading

The truck can eject and spread the material while moving, reducing additional spreading and dozing equipment.

On-the-go ejecting results in faster cycle times and reduced power train loads.

Stability

Ejecting the load without raising the body increases stability, allowing load dispersal on inclines, side slopes and in very soft underfoot conditions especially on landfill sites.

Overhead Clearance

The truck can eject in areas with reduced overhead clearance, such as around overhead lines or in tunneling and underground operations.

Carry-Back

The body design eliminates material sticking to the body, which increases productivity, improves fuel efficiency and lowers cost per ton.

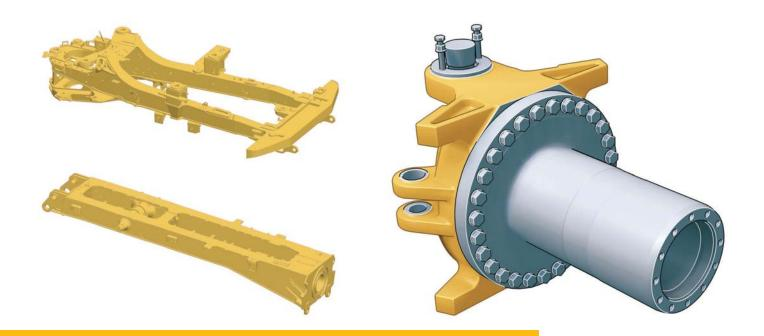
Blade

The ejector blade is made from high-strength steel and uses technology similar to that proven in Cat wheel tractor-scrapers.

Cylinder

A three-stage, high-speed, double-acting cylinder is specifically designed for horizontal mounting and smooth load ejection.





Structures

Proven Durability and Reliability

Front Frame

The front frame design features a large box section and wide, stiff frame beams to handle torque loads. The divergent frame design decreases stress in the hitch area and optimizes suspension geometry. The frame design makes maximum use of robotic welding for increased durability.

Rear Frame

The four plate box constructed rear frame minimizes stress concentrations and provides low weight with long service life.

Body

Reinforced body is made from thick high-yield, heat-treated Brinell hardened steel (Brinell 450 on the base and Brinell 400 on the sides) that provides exceptional durability.

Ejector top rails are made from high-strength alloy steel. For optimum durability and wear life, the ejector body is designed to work in applications where the material consists of rocks smaller than 152 mm (6 in) in diameter.

Suspension

The three-point oscillating axle front suspension provides unparalleled ride quality. It also protects the truck from adverse road conditions by absorbing shock loads that would reach the frame.

Articulating/Oscillating Hitch

The articulating hitch provides the truck with steering articulation, and the oscillation ensures all-wheel ground contact in rough terrain.

Hitch Construction

The two-piece construction of the hitch features a durable cast steel head bolted to a hard wearing forged steel tube.



Product Link

User Friendly Secure Application



Cat Product Link*

Cat Product Link allows remote monitoring of the Articulated Truck to improve overall fleet-management effectiveness. Product Link is deeply integrated into machine systems. Events and diagnostic codes, as well as hours, fuel, idle time and other detailed information are transmitted to a secure web based application, VisionLink®. VisionLink includes powerful tools to convey information to users and dealers, including mapping, working/idle time, fuel level and more.

* Product Link licensing not available in all areas.

Please consult your Cat dealer for availability.

Key Points

- See your entire fleet at a glance
- · Monitor fuel usage
- Set up site boundaries and security alerts
- Click through to your Cat dealer for service and parts
- Customize the alerts and displays that matter to you
- Compare working time versus idle time
- Reduce owning and operating costs
- Get the right information to the right people at the right time
- Vital Information Maintenance System (VIMS™) upgrades available
- Robust new hardware
- Remarkably intuitive web-based interface
- Satellite and cellular coverage
- Open-system design for mixed-fleet use

Serviceability

Maximum Uptime and Reduced Costs

Long Service Intervals

Long engine oil change and hydraulic oil change intervals lower maintenance costs and downtime. Wheel-bearing adjustment is completely eliminated.

Lube Points

Lube points are grouped at the rear of the front frame and the front of the rear frame. Universal joints are lubed for life, eliminating servicing. Autolube is optional.

Service Points

Mounted on the left side of the engine under the electrically raised hood:

- Engine dipstick and fill cap
- Transmission dipstick and fill cap
- Air, fuel water separator and fuel filters
- Electrically operated fuel-priming pump
- Coolant level indicator and fill cap are outside the cab.

Electrical Service Center

Located inside the cab, this service center provides a power port, diagnostic connector and Cat Data Link connector.

Cat Data Link Connector

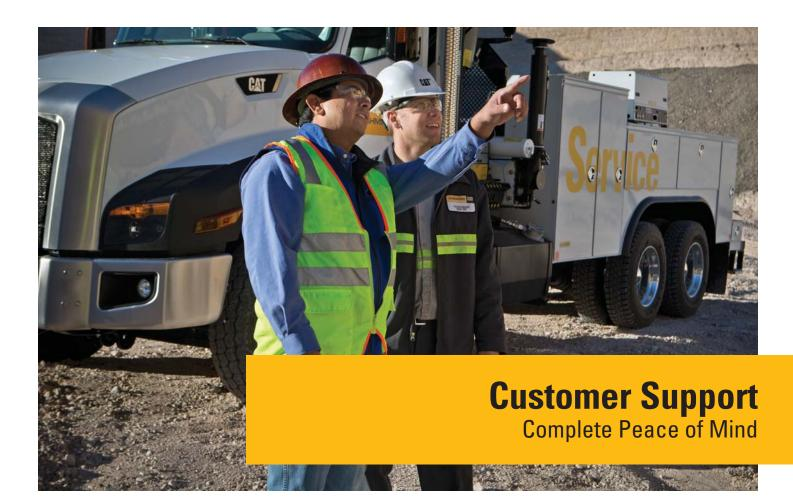
The Cat Data Link connector provides a plug-in using a laptop computer with Electronic Technician (ET) software.

Service Access

The cab tilts to the side to provide easy access underneath, which simplifies access of the transmission, drive shafts and hydraulic pumps. Machine electrical and hydraulic interfaces are located on the right side of the cab, behind a removable cab body panel for easy access.







Selection

Make comparisons of the machines you are considering before you buy. Your Cat dealer can help.

Purchase

Consider the resale value; compare productivity and day-to-day operating costs and fuel consumption.

Operation

For the best operating techniques to increase productivity and your profit, contact your Cat dealer for the latest training literature and trained staff.

Maintenance

Repair option programs guarantee the cost of repairs up front. Diagnostic programs such as S•O•SSM and Technical Analysis help you avoid unscheduled repairs.

Replacement

Repair or rebuild? Your Cat dealer can help you evaluate the costs so you can make the right choice.

Product Support

Your local Cat dealership will be with you every step of the way with its unsurpassed worldwide parts support, trained technicians and customer support agreements.

cat.com

For more complete information on Cat products, dealer services and industry solutions, visit us on the Web at www.cat.com.

Safety

Safety at the Forefront of Design



Caterpillar has been and continues to be proactive in developing machines that meet or exceed safety standards. Safety is an integral part of all machines and system designs.

Safety Features

- Cab integral ROPS (Roll Over Protection System) and FOPS (Falling Object Protection System)
- Rearview camera system provides a continuous panoramic rearview or when reverse gear is selected
- The secondary and parking brake functions are spring applied and hydraulic released
- Electro-hydraulic secondary steering system automatically activates in forward/reverse or when stationary if low pressure is sensed. Can be manually selected for machine recovery purposes.
- External engine fuel cut off switch for easy access from outside of the machine
- External electrical system disconnect switch for easy access from outside of the machine
- Slip resistant surfaces punched steel plate
- 75 mm (3 in) wide seat belts for operator/trainer and passenger
- Wide angled mirrors for excellent rear visibility
- · Sweeping hood design for panoramic forward visibility
- Extensive handrails
- · Body raised alarm
- Heated mirrors (optional)
- LED-flashing beacon (optional)
- LED width position marker lights for easier night time working
- Operator selectable machine speed limiting function





The 730C EJ is designed to maximize efficiency and productivity while conserving natural resources.

Air Quality

The Cat C13 ACERT meets U.S. EPA Tier 2 Final/EU Stage II emission requirements.

Recycle Waste

The Caterpillar Design, Manufacturing, Assembly and Test Site at Peterlee in England recycle 98% of all waste produced with zero waste to landfill.

The 730C EJ is manufactured to be rebuilt and remanufactured to reduce waste and replacement costs.

The 730C EJ is an efficient, productive machine that is designed to conserve our natural resources for generations ahead.

Engine		
Engine Model	Cat C13 A	CERT
Gross Power – SAE J1995	280 kW	375 hp
Net Power – SAE J1349	274 kW	367 hp
Net Power – ISO 14396	276 kW	370 hp
Bore	130 mm	5.12 in
Stroke	157 mm	6.18 in
Displacement	12.5 L	763 in ³

- The power ratings apply at rated speed of 1,800 rpm when tested under the conditions for the specified standard.
- The net power advertised is the power available at the flywheel when the engine is equipped with alternator, air cleaner, muffler and fan at minimum speed.
- Net power when the fan is at maximum speed is 254 kW (341 hp) per the SAE reference conditions.
- The 730C EJ meets U.S. EPA Tier 2/EU Stage II emission specifications.

No Engine De-rating Required Below	3990 m	13,100 ft
Peak Engine Torque Gross (SAE J1995)	1830 N·m	1,350 lbf-ft
Peak Engine Torque Net (ISO 14396)	1810 N·m	1,335 lbf-ft
Peak Engine Torque Speed	1,200 rpm	

Weights			
Rated Payload	28 tonnes	31 tons	

Body Capacities		
Heaped SAE 2:1	16.9 m ³	22.1 yd³
Struck	13.5 m ³	17.7 yd ³
Transmission		
Forward 1	8 km/h	5 mph
Forward 2	15 km/h	9 mph
Forward 3	22 km/h	14 mph
Forward 4	34 km/h	21 mph
Forward 5	47 km/h	29 mph
Forward 6	55 km/h	34 mph
Reverse 1	9 km/h	6 mph

Sound Levels		
	76 JD(A)	
Interior Cab	76 dB(A)	

- The operator sound exposure Leq (equivalent sound pressure level) measured according to the work cycle procedures specified in ANSI/SAE J1166 OCT 98 is 76 dB(A), for the cab offered by Caterpillar, when properly installed and maintained and tested with the doors and windows closed.
- Hearing protection may be needed when operating with an open operator station and cab (when not properly maintained or doors/windows open) for extended periods or in noisy environments.

Operating Weights		
Front Axle – Empty	15 250 kg	33,620 lb
Center Axle – Empty	5740 kg	12,655 lb
Rear Axle – Empty	5410 kg	11,927 lb
Total – Empty	26 400 kg	58,202 lb
Front Axle – Rated Load	670 kg	1,478 lb
Center Axle – Rated Load	13 725 kg	30,258 lb
Rear Axle – Rated Load	13 725 kg	30,258 lb
Total – Rated Load	28 120 kg	61,994 lb
Front Axle – Loaded	15 920 kg	35,098 lb
Center Axle – Loaded	19 465 kg	42,913 lb
Rear Axle – Loaded	19 135 kg	42,185 lb
Total – Loaded	54 520 kg	120,196 lb

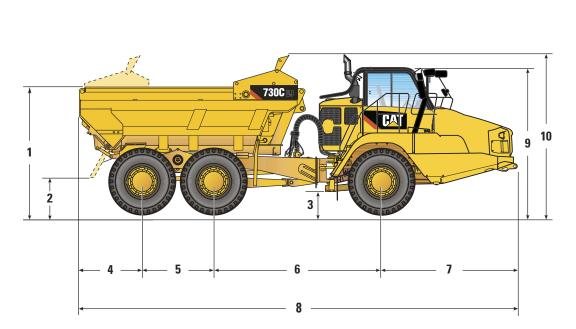
Body	Plate	

High Strength Brinell HB450 Wear Resistant Steel

Service Refill Capacities			
Fuel Tank	412 L	108.8 gal	
Cooling System	83 L	21.9 gal	
Hydraulic System	110 L	29 gal	
Engine Crankcase	40 L	10.5 gal	
Transmission	35 L	9.2 gal	
Final Drives/Differential	135 L	35.7 gal	
Output Transfer Gear Box	24 L	6.3 gal	
Eject Time	12 Second	ls	
Retract Time	15 Second	15 Seconds	
Standards			
Brakes	ISO 3450	- 2011	
Cab/FOPS	ISO 3449	Level II – 2005	
Cab/ROPS	ISO 3471	ISO 3471 – 2008	
Steering	ISO 5010 – 2007		

Dimensions

All dimensions are approximate.





	mm	ft/in
	mm	ft/in
1	3025	9'11"
2	885	2'11"
3	520	1'8"
4	1487	4'11"
5	1700	5'7"
6	3979	13'1"
7	3210	10'6"
8	10 376	34'0"

	mm	ft/in
9	3461	11'4"
10	3751	12'4"
11	3704	12'2"
12	3251	10'8"
13	2275	7'6"
14*	2950	9'8"
15**	3013	9'11"

^{*}Over fender

^{**}Over free width of tire

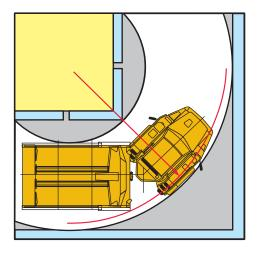
Turning Circle

Dimensions are for machines equipped with 750/65 tires.

Turning Dimensions		
Steer angle – left/right	45°	
SAE turning radius	7470 mm	286 in
Clearance radius	8075 mm	300 in
Inside radius	3749 mm	148 in
Aisle width	5424 mm	214 in

Steering

Lock to Lock 4.75 seconds @ 60 rpm



Optimal Loader/Truck Pass Matching

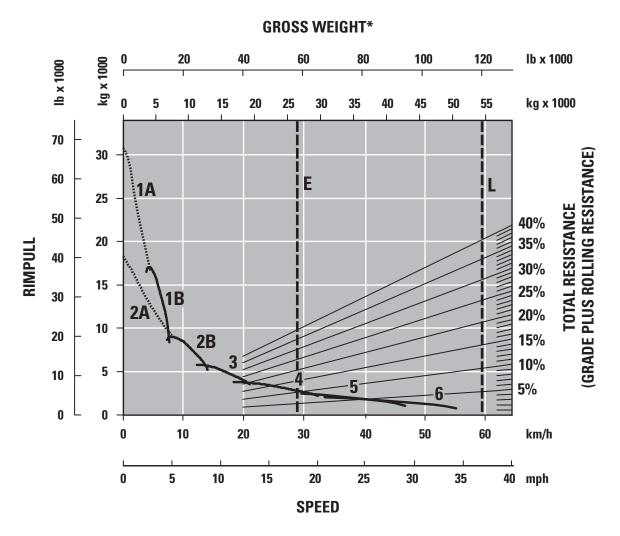
Hydraulic Excavators	349E	336E
Passes	4-5	5-6

Wheel Loaders	972K	966K XE	962K	950K
Passes	3-4	4	4-5	5

An optimum system match gives you a major productivity advantage. The 730C EJ is an excellent match for the Cat 349E and 336E Hydraulic Excavators; and Cat 972K, 966K XE, 962K and 950K Wheel Loaders. This results in increased production and lower system costs per unit of volume moved.

Gradeability/Speed/Rimpull

To determine performance, read from Gross Weight down to % Total Resistance. Total Resistance equals actual % grade plus 1% for each 10 kg/metric ton (20 lb/ton) of Rolling Resistance. From this point, read horizontally to the curve with the highest attainable speed range. Then, go down to Maximum Speed. Usable Rimpull depends on traction available.

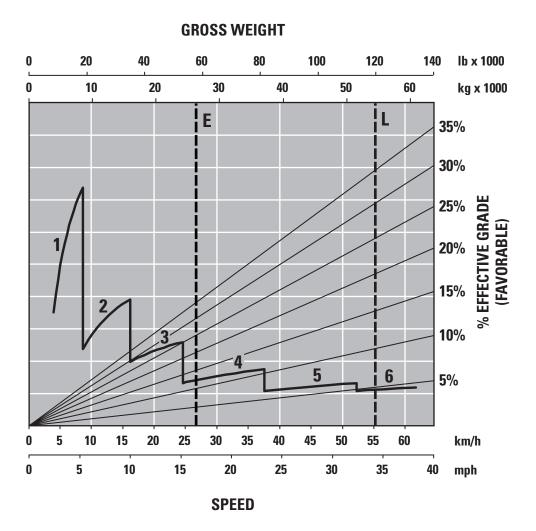


- 1A 1st Gear (Converter Drive)
- 1B 1st Gear (Direct Drive)
- 2A 2nd Gear (Converter Drive)
- 2B 2nd Gear (Direct Drive)
- 3 3rd Gear
- 4 4th Gear
- 5 5th Gear
- 6 6th Gear

- E Empty 26 400 kg (58,202 lb)
- L Loaded 54 520 kg (120,196 lb)
- * at sea level

Retarding Performance

To determine performance, read from Gross Weight down to % Effective Grade. Effective Grade equals actual % favorable grade plus 1% for each 10 kg/metric ton (20 lb/ton) of Rolling Resistance. From this point, read horizontally to the curve with the highest attainable speed range. Then, go down to Maximum Speed. Retarding effect on these curves represents full application of the retarder.



- 1 1st Gear
- 2 2nd Gear
- 3 3rd Gear
- 4 4th Gear
- 5 5th Gear
- $6-6th\ Gear$

- E Empty 26 400 kg (58,202 lb)
- L Loaded 54 520 kg (120,196 lb)

730C EJ Standard Equipment

Standard Equipment

Standard equipment may vary. Consult your Cat dealer for details.

- Air conditioning with R134A refrigerant
- · Air vents, adjustable
- Auto shift six-speed forward and one reverse, transmission
- · Back up alarm
- Cat C13 ACERT engine with Advanced Combustion Emissions Reduction Technology
- · Cat rearview camera
- Color Multi-Purpose Display (CMPD) incorporating the cycle counter and rearview camera screen
- CD/Radio, heavy duty, ready
- Differentials, standard with automatic clutched cross-axle differential locks for all axles
- Dual circuit caliper disc brakes all wheels
- · Ejector body, adapted for exhaust heat
- Electrical system, 24 volt, 5A 24- to 12-volt converter
- Electro hydraulic hoist control
- Glass windows:
- -laminated and tinted-front
- -toughened and tinted-sides and rear
- Ground speed limiting function
- Guards: rear window, radiator, crankcase and axle
- · Headlights
- Heater and defroster with four-speed fan

- Horn, electric
- Lights: cab interior, front, width marker, side, rear, two reversing/work light, two stop/tail lights, front and rear direction indicators
- · Mirrors, main and auxiliary, left and right
- Mud flaps, wheel arch and body mounted with transportation tie backs
- Product Link PL 522 (U.S./Canada/Europe/ Turkey/Australia/New Zealand)
- Retarder: engine compression brake
- ROPS/FOPS cab, Machine Operation Monitoring System includes
- Action lamp, engine oil pressure, primary steering system, left turn signal, high beam, coolant temperature, tachometer, parking brake, fuel level, right turn signal, transmission oil temperature, brake system, transmission hold, hoist control, hydraulic system, charging system, retarder, transmission fault, traction control system, check engine lamp
- Liquid Crystal Display (LCD)
- Alert indicator, selected gear and direction, speed or auto shift, review Operation and Maintenance Manual (OMM), primary steering failure, secondary steering failure, Machine Security System (MSS), secondary steering energy source engaged, hour meter and retarder active

- Seat, fully adjustable, air suspension
- Seat, padded companion/trainer
- Secondary steering electronic
- S•O•S sampling valves
- Spill guard, front, integral part of fabricated body. (Pivoting for transportation)
- Starting receptacle, electric, remote
- Storage: cup holder, flask receptacle, under seat storage, door pocket, behind seat storage, coat hook
- · Sun visor
- Tailgate
- Three axle, six-wheel drive
- Tilt and telescopic steering wheel
- Tires, six 750/65, radial
- · Tow pin, rear
- Two seat belts, operator's retractable
- Vandalism protection: lockable caps for fuel tank and hydraulic oil tank
- Windows opening side, tinted
- Windshield wiper and washer, two speed, intermittent (front)
- Windshield wiper and washer, two speed (rear)

730C EJ Optional Equipment

Optional Equipment

Optional equipment may vary. Consult your Cat dealer for details.

- Auto lube installation for automatic greasing of bearings
- CD/Radio, heavy duty with auxiliary input
- Cold weather coolant –51° C (–60° F)
- Cold weather start attachment
- Engine block heater

- Ether start
- Exhaust heated body
- Fast fuel fill
- Flashing LED Beacon
- Fuel additive-anti-waxing
- Heated seat

- Heated rearview motorized mirrors
- Machine Security System (MSS)
- Product Link PL 321, PL 523 (where available)
- Roof mounted, HID, work lights

For more complete information on Cat products, dealer services, and industry solutions, visit us on the web at www.cat.com

AEHQ6913 (02-2014)

© 2014 Caterpillar All rights reserved

Materials and specifications are subject to change without notice. Featured machines in photos may include additional equipment. See your Cat dealer for available options.

CAT, CATERPILLAR, SAFETY.CAT.COM, their respective logos, "Caterpillar Yellow" and the "Power Edge" trade dress, as well as corporate and product identity used herein, are trademarks of Caterpillar and may not be used without permission.

VisionLink is a trademark of Trimble Navigation Limited, registered in the United States and in other countries.

